MT163 US





# **ROTATING UNIONS**

For Machine Tools, Machining Centers and Transfer Lines

### 4 STEPS TO FINDING THE CORRECT UNION SERIES DISTRIBUIDOR AUTORIZADO DE DESCRIBOR D FOR YOUR MACHINE TOOL APPLICATION



- 1 Does the machine have a single supply connection (for example, coolant) or multiple connections (such as a combination of coolant, air, and hydraulic oil)?
- 2 What fluid or fluids must be transferred by the rotating union?
- **3** What is the maximum pressure required?
- 4 What is the maximum spindle speed required?

1	2	3			4 Maximum Speed (rp	om)				
lo of Inputs	Fluid(s) to Transfer	Max. Pressure	up to 12,000	up to 15,00	up to 20,000	up to 36,000	over 36,000			
	Coolant or MQL	up to 105 bar	1116 series (p. 13) up to 70 bar	1101 series (p. 1005 series (p.	,	Contact <i>DEUBLIN</i>				
	(always present during rotation)	up to 200 bar			1117 series (p. 24)					
	during rotation,	up to 210 bar	11	108 series (p. 14	-15, 23)	Contact	DEUBLIN			
	Coolant or MQL - dry run possible - (rotation with no coolant	up to 150 bar	902 series (p. 20) up to 70 bar	111	1109 series 21 series (p. 26), 1151 serie	series (p. 16, 17)				
<u>e</u>	is possible)			11.	21 Series (p. 26), 1151 Serie	JS (p. 26)				
Single	Coolant or MQL or Compressed Air - dry run possible - (operation without	up to 150 bar		1114 series (p. 18, 19, 23) Contact						
	coolant possible)			1124 series (p. 2	7), 1154 and 1139 series (	p. 29, 30), 1159 (p. 31	)			
	Compressed Air only (and Vacuum – 7000 series)	up to 10 bar	111	15 and 7000 seri up to 18,000 rp		Contact /	DEUBLIN			
	Multipassage Hydraulic, Coolant, Lubricant, MQL, Compressed Air (for defined dry run cycles)	up to 70 bar	1005 and 1101 series (p. 22) up to 10,000 rpm 1116 series (p. 22)	series (p. 22) up to 10,000 rpm						
lo of Inputs	Fluid(s) to Transfer	Max. Pressure	up to 7,0	up to 7,000 up to 12,1		ov	er 12,000			
-	Hydraulic Oil +	up to 100 bar	2620-00x-xxx	(p. 34)						
	Hydraulic Oil	up to 140 bar		2620-04x-x	xx (p. 35)					
		up to 40 bar	2620-30x-xxx 2620-32x-xxx (p. 34)							
	Hydraulic Oil + Compressed Air	up to 70 bar	2620-10x-xxx 2620-12x-xxx (p. 34)		2620-34x-xxx 2620-36x-xxx (p. 35)					
		up to 140 bar	262	20-14x-xxx, 2620	0-16x-xxx (p. 35)					
-		up to 40 bar	2620-40x- 2620-42x-xxx							
Multiple	Coolant or MQL + Compressed Air	up to 70 bar	2620-20x-2620-22x-xxx		2620-44x-xxx 2620-46x-xxx (p. 35)	Conta	act <i>DEUBLIN</i>			
Ĭ		up to 140 bar	2620-24x- 2620-26x-xxx							
	Coolant + Hydraulic Oil (no mixture of fluids)	up to 140 bar		2630-1xx-xx up to 10,00						
	Compressed Air + Compressed Air	up to 10 bar	2620-5xx-xxx	z (p. 34)						
	Coolant + Oil + Compressed Air	up to 140 bar	2630, 20	640, 2650 series	s (p. 36) up to 10,000 rpm					
	Multipassage Hydraulic, Coolant, Cooling Water, MQL, Compressed Air, Vacuum	up to 200 bar	260x (p. 3 hybrid-multi-cha up to 2,500 rpm	nnel series						

SUBJECT TO BOTH TECHNICAL AND DIMENSIONAL CHANGES WITHOUT PRIOR NOTICE - UNLESS SPECIFICALLY TOLERANCED ALL DIMENSIONS ARE FOR REFERENCE. ALL DIMENSIONS IN MM, EXCEPT AS NOTED OTHERWISE.

2

# HOW TO GET THE MOST VALUE FROM THIS CATALOG

If you are less familiar with machine tool applications of rotating unions, or if you would like a quick review, please read the "Information" sections first. These sections contain important details about designing, installing, and using rotating unions in machine tools.

If you understand the principles of designing machines to use rotating unions completely, please use either the Selection Chart on the inside cover or Table of Contents to find the appropriate product page. These pages contain dimensions, performance data, and other necessary application information.

If you don't see what you need, please contact your local *DEUBLIN* office directly. Telephone, email, and address information are shown on the back cover of this catalog. Unions in this catalog are representative of most common applications, but other variations are available. *DEUBLIN* can customize the interface between machine and union, such as hose connections or rotor threading, to your specifications. Also, *DEUBLIN* easily can develop complete unions to meet special pressure, speed, or media requirements.

"If you don't see it, we probably have it.
If we don't have it, we can create it."



DEUBLIN 1109 on vertical machining center

### **TABLE OF CONTENTS**

Information for Designers of Machine Tools  Operating Principles of Rotating Unions	Information for Designers of Machine Tools
Selecting the Right Rotating Union for Your Application	information for Designers of Machine 10015
Installation Techniques. 9   Coolant Filtration and Maintenance 10   Thread Equivalence 10   Thread	Selecting the Right Rotating Union for Your Application
Coolant Filtration and Maintenance	Information for Users of Machine Tools
"Closed Seal" Designs — when media is always present during rotation 1005, 1101, 1116, 1108	Coolant Filtration and Maintenance
1005, 1101, 1116, 1108	Bearing-Supported Unions
## 1005   1005   20	1005, 1101, 1116, 1108
1-Passage Design for various media combinations	902
"Closed Seal" Designs – when media is always present during rotation 1117	1-Passage Design for various media combinations 1005/1101/1116
1117	Bearingless Unions
2-passage designs for various media combinations 2620	1117
2620	1139, 1159
SpindleShield Series Unions with Integrated Alert System for Spindle Protection 1103, 1113, 1153	·
1103, 1113, 1153	Multi-Passage Unions  2-passage designs for various media combinations 2620
Warranty and other important information	Multi-Passage Unions  2-passage designs for various media combinations 2620
Getting technical or design assistance from <i>DEUBLIN</i>	Multi-Passage Unions  2-passage designs for various media combinations 2620
	Multi-Passage Unions  2-passage designs for various media combinations 2620

### **OPERATING PRINCIPLES OF ROTATING UNIONS**

### **Advantage of Through-Spindle Coolant (TSC)**

Nearly all modern machine tools and machining centers are equipped with so-called "flood coolant". High-speed cutting tools require both cooling and lubrication to reduce the rate of tool wear and to prevent overheating, which degrade the tool's strength. Flood coolant systems spray coolant fluid onto the work piece near the cutting tool. But for many machining operations, such as milling or hole drilling, these systems are less effective at getting coolant fluid to the cutting edge.

Without coolant, the flutes of the cutting tool can become packed with chips and the cutting edge loses hardness due to overheating. This leads to excessive wear and short tool life. Poor chip removal also can cause a poor surface finish on the work piece.

In machining centers with through-spindle coolant (TSC), coolant fluid is conducted directly through the cutting tool to cool the cutting edge, reduce friction, and remove chips. Coolant flows axially through a rotating union into the spindle and tool holder directly to the heat source. Compared to flood coolant systems, TSC pays for itself in terms of lower operating costs for tools and coolant. Better control of tool overheating also allows faster feed rates and higher productivity.







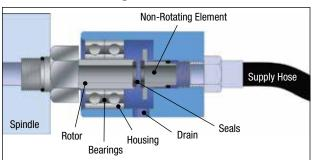
**Through-Spindle Coolant** 

### **How Rotating Unions Work**

A rotating union is a precision mechanical device used to transfer coolant fluid or media from a stationary source, such as a pump, into a rotating device, such as a spindle with cutting tool. The typical coolant fluid is water-based, consisting of approximately 85-95% water for cooling, 2-12% oil for lubricating the cutting edge, and a small amount of other chemicals for keeping the water and oil mixed and for other purposes. *DEUBLIN* Rotating Unions also can transfer air/oil mist, known as Minimum Quantity Lubrication (MQL), cutting oils, and even dry air. The exact capabilities vary by model number, so please consult the product pages of this catalog for details.

In certain machine tool applications, rotating unions also are used to transfer hydraulic fluid or air for clamping or sensing.

### **Parts of a Rotating Union**



As shown in the picture above, a typical rotating union consists of a rotor that spins at the same speed as the machine tool spindle, a non-rotating element that closes precisely against the rotor, a housing that connects the supply hose to the non-rotating element, and seals that contain the coolant fluid. Bearing-supported unions connect the rotor to the housing with one or more bearings. Bearingless unions omit these bearings. Depending on the application, the housing may have one or more drain connections.

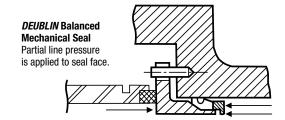
Seals are the heart of the rotating union. They must contain very high pressures while rotating at very high speeds. At 20,000 rpm, for example, the seals of a *DEUBLIN* 1129 series coolant union are moving at a relative speed of nearly 16 feet per second (5 meters per second), while containing 2030 psi (140 bar) of fluid pressure!



Micro-lapped DEUBLIN seal

For positive sealing, smooth rotation, and long service life, all *DEUBLIN* seals are micro-lapped with proprietary machines and compounds to achieve an optical flatness of 2 light bands (23 millionths of an inch, or 0.58 microns). In addition, all *DEUBLIN* coolant unions use seals made from special grades of silicon carbide. *DEUBLIN* seals therefore have superior resistance to wear and heat accumulation, compared to lesser materials.

Finally, *DEUBLIN* Rotating Unions are designed with balanced mechanical seals. With this technology, seal contact pressure and thrust load on the spindle are minimized, regardless of operating pressure. This reduces seal wear even further, resulting in longer life and more reliable performance.



### **SELECTING THE RIGHT UNION FOR YOUR APPLICATION**

### Bearing-supported Rotor-mounted

## Bearing-supported Bore-mounted

### **Bearingless**







Example: DEUBLIN 1109 series

Example: DEUBLIN 1109 series

Example: DEUBLIN 1139 series

### **Bearing or Bearingless?**

Rotating unions for machine tool applications are available in bearing-supported and bearingless configurations. Each kind has advantages and disadvantages for the machine tool designer.

Bearing-supported unions are easy to install and replace, because of their one-piece design. *DEUBLIN* makes two different mounting styles. The **rotor-mounted** style attaches to the machining center with a threaded rotor. The **bore-mounted** style slides into a precisely machined counterbore at the end of the spindle. A second advantage of both styles is that any leakage is channeled by the housing into a drain line. A third advantage is that rotor-mounted, bearing-supported unions absorb nearly all axial forces (thrust load) on the spindle caused by coolant pressure. For both bore-mounted and bearingless unions, however, coolant pressure creates a certain thrust load on the spindle.

Bearingless unions provide the machine tool designer with several advantages. First, eliminating bearings reduces cost while allowing an increase in maximum rpm. Second, since only a small rotor is directly attached to the spindle, there is no possibility for the union's housing to be a source of vibration. Third, without bearings the union is immune to side loading from, for example, too much tension in the coolant supply hose. Fourth, bearingless unions can be very small, ideal for applications with multiple, closely spaced spindles. However, bearingless unions must be installed in two pieces — the rotor and a small housing containing the non-rotating element and connection to the coolant supply. So, during installation, the micro-lapped seal faces are exposed and must be handled carefully.



DEUBLIN 1116 Bearing-Supported Unions on Automotive Transfer Line



DEUBLIN 1117 Bearingless Unions on Automotive Transfer Line

### **SELECTING THE RIGHT UNION FOR YOUR APPLICATION**

### Which DEUBLIN® Seal Technology?

*DEUBLIN* offers **five** different seal technologies, in order to provide the best solution for every machining application. Only *DEUBLIN* can offer such flexibility to the machine tool designer.

**Closed Seal:** As the name indicates, the seals stay closed with or without coolant pressure. Therefore, drain lines generally are not required. However, all rotating unions operate with a thin film of media between the seals. Over time, small, nearly invisible quantities of media can migrate across the seal faces. Therefore, proper venting provisions should be made. Closed seal unions generally are less affected by extremely contaminated coolant than other designs. However, closed seal unions should not be rotated for an extended time if coolant fluid is not present.

**Controlled Leakage:** The opposite of closed seals, controlled leakage seals always have a small gap between the seals, even when pressure is applied. For this reason, controlled leakage unions are excellent for high-speed applications with pressurized dry air. Controlled leakage unions generally are not suitable for coolant fluid applications.

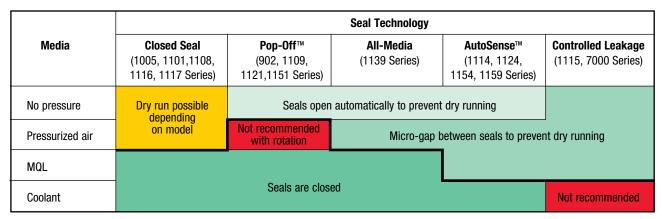
**Pop-Off™:** This kind of seal closes only when pressure is applied. When pressure is removed, the seal faces separate by a very small distance. This eliminates friction and seal wear during operation without coolant, and therefore allows unlimited "dry running" at high speeds. Pop-Off™ designs should be considered when machining will occur with and without through-spindle

coolant (TSC). Because the seals separate during tool changes when coolant pressure is off, residual coolant in the supply hose and spindle can drain through the seal faces. Therefore, a Pop-Off™ union generally requires a downward-pointing drain line to direct such residual coolant into the sump. Also note that Pop-Off™ unions are not intended for extended operation with pressurized dry air.

AutoSense™: The latest in a series of *DEUBLIN* innovations, this technology combines the best features of Pop-Off™ and controlled leakage designs. Like Pop-Off™ designs, AutoSense™ seals close when coolant pressure is applied to contain the coolant fluid, and "pop" apart in the absence of coolant pressure to allow unlimited dry running. Like controlled leakage designs, AutoSense™ seals handle pressurized dry air by creating a microscopic gap between the seal faces. AutoSense™ unions handle coolant, MQL, and dry air by sensing the kind of media and automatically changing seal operation in response. As with Pop-Off™ seals, a drain line generally is required.

**All-Media:** This technology gives the machine designer complete control over seal opening and closing. By controlling how the pressure is applied to the union's multiple connections, the machine designer can cause the seals to separate when necessary (for example, to transfer pressurized dry air) or close when appropriate (to transfer coolant fluid or oil mist). A drain line generally is required.

### The table below summarizes the operation of each seal technology with different media.



DEUBLIN engineers can help you choose the best technology for your application.

### **MOUNTING TOLERANCES**

The interface between spindle and union must be manufactured to precise tolerance to ensure accurate, vibration-free operation. Bearingless unions and rotor-mounted, bearing-supported unions

require the spindle end to be machined according to the following dimensions and tolerances:

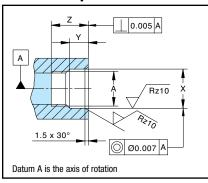
### Table shows reference data:

Please refer to the dimensions on the individual drawing when dimensioning the spindle.

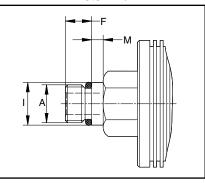
Rotor C	onnection		Rotor Pilo	ot	Spino	dle End		Tightening
A	F	Н	I	М	Х	Υ	Z	Torque
5/8"-18 UNF	9/16"	15/16"	0.6555" / 0.6553"	3/16"	0.6560" / 0.6556"	9/32"	13/16"	35 Nm
5/8"-18 UNF	9/16"	15/16"	0.6249" / 0.6246"	3/32"	0.6254" / 0.6250"	3/16"	9/16"	35 Nm
M16 x 1.5	11	24	17.993 / 17.988	5	18.000 / 17.995	8.5	17	35 Nm
M16 x 1.5	11	24	16.025 / 16.020	5	16.037 / 16.027	7	17	35 Nm
M14 x 1.5	12	24	14.494 / 14.486	5	14.508 / 14.500	7	18	25 Nm
M12 x 1.25	11	24	13.994 / 13.989	5	14.005 / 14.000	7	17	15 Nm
M12 x 1 / M12 x 1.25	13	15	12.994 / 12.989	6	13.005 / 13.000	9	23	15 Nm
M10 x 1	11	17	10.994 / 10.989	3	11.008 / 11.000	5.2	15	10 Nm
M8 x 1	12.5	15	8.995 / 8.991	3.5	9.006 / 9.000	6	18	4 Nm

All dimensions in millimeters unless otherwise indicated.

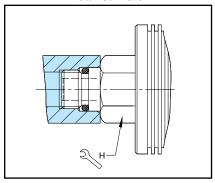
### **Spindle End**



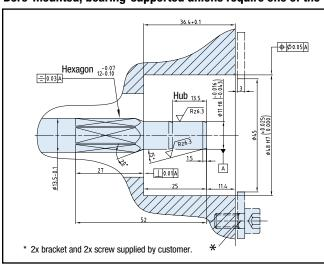
### **Rotor End**

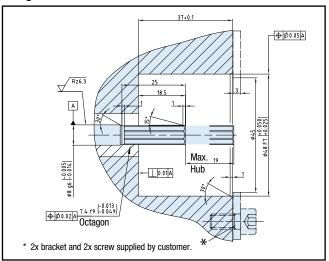


### **Installed Rotor**



### Bore-mounted, bearing-supported unions require one of the following two interfaces:






### **DRAIN AND SUPPLY HOSE CONNECTIONS**

### **Drain Connection**

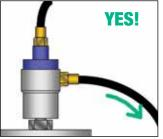
All unions, even closed-seal designs, can experience migration of minimal amounts of media across the seal faces. Such media migration keeps the seals well lubricated and avoids the permanent seal damage that comes from dry running. In addition, even the best unions eventually will need replacement. Therefore, the machine tool designer should provide adequate drainage to prevent costly spindle damage.

DEUBLIN designs are very advanced, but even DEUBLIN must obey the law of gravity! Therefore, it is critical that all drainage hoses and paths slope downward continuously, as shown in the diagrams to the right.

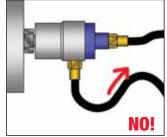


slopes downward

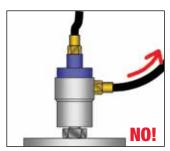




Drain hose always slopes downward



Part of drain hose slopes up



Drain hose slopes up from union

### **Supply Connection**

DEUBLIN Pop-Off™, AutoSense™, and All-Media unions offer unlimited "dry running" at high speeds. By allowing the seal faces to separate when coolant pressure is removed, seal wear during unpressurized operation is completely eliminated. One consequence is that the seals separate during tool changes,

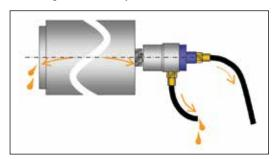
allowing residual coolant in the supply hose and spindle to drain through the seal faces. Careful orientation of the coolant supply hose can dramatically reduce this effect, as shown in the diagrams below.

### **Supply Hose Slopes Down From Union**



When the supply line runs down from the rotating union, any coolant between union and control valve will remain in the hose during tool change. This reduces the amount of drainage from both the spindle nose and the union drain line.

Tool change with vertical spindle



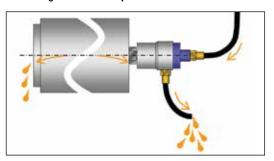
Tool change with horizontal spindle

### **Supply Hose Slopes Up From Union**



When the supply line runs up from the rotating union, any coolant between union and control valve will flow down during tool change. This increases the amount of drainage from both the spindle nose and the union drain line.

Tool change with vertical spindle



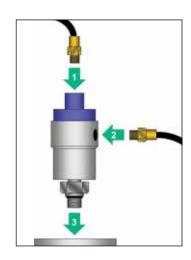
Tool change with horizontal spindle

### **INSTALLATION TECHNIQUES**

Installing a *DEUBLIN* Rotating Union is as easy as 1-2-3. For maximum life and reliability, maintenance engineers and service technicians need only to follow a few simple rules.

- 1. For bearing-supported, rotor-mounted unions, connect both supply and drain hoses to the union before mounting the union on the spindle. Otherwise, bearings in the union may become brinnelled or galled when the hose connections are tightened.
- 2. Clean the mounting surfaces of the spindle thoroughly before mounting the union. The spindle pilot must be clean, with no chips, no burrs, and no dents. Otherwise, the union may exhibit runout and vibrate during rotation.
- 3. Make sure the drain hose runs downward continuously, with no "roller coaster" rises that could prevent proper drainage. If the spindle is horizontal, make sure that the union's drain hole is at 6 o'clock, pointing directly down. unions can do many things, but they can't break the law of gravity!

Following are examples of **correct** and incorrect installations, with an explanation of what is correct or **incorrect** about each example.



### **Examples of CORRECT Installations**



WHAT'S RIGHT: Elbow fitting is used to avoid a tight bend in supply hose. Drain hose slopes downward.



WHAT'S RIGHT: Flexible hose between rigid supply pipe and union. Drain hose runs straight down.



WHAT'S RIGHT: Flexible hose between rigid supply pipe and union. Drain hose runs straight down.



WHAT'S RIGHT: Elbow prevents excessive side load on bearings when supply hose is pressurized.

### **Examples of INCORRECT Installations**



WHAT'S WRONG: Drain line points up, which can flood the union's bearings.



WHAT'S WRONG: Union points up. Coolant contaminants will collect at the bottom and interfere with proper sealing.



WHAT'S WRONG: Union housing is rigidly attached to the spindle. Without 100% perfect alignment, this creates a side load leading to early bearing failure.



WHAT'S WRONG: Bend in supply hose is too tight. When pressurized, the supply hose may create a large side load on the union's bearings.

### **COOLANT FILTRATION AND MAINTENANCE**

DEUBLIN unions are designed to handle the various coolant contaminants found in most manufacturing facilities. To ensure long union life and maximum productivity, however, coolant filtration should conform to ISO 4406:1999 Code 17/15/12, SAE 749 Class 5, or NAS 1638 Class 8, with a maximum particle size of 60 microns. For comparison, pumps (both fixed piston and variable volume) such as those used in coolant systems typically require ISO 4406 Code 16/14/11 or better — in other words, half as much contamination as DEUBLIN.

Only pure water should be used to make up for coolant evaporation. Calcium and magnesium salts in most tap water shorten coolant life, by depleting the chemicals in the coolant, by breaking down the water-oil emulsion, and by encouraging bacterial growth. These salts also can cause residue to build up

inside the rotating union, leading to premature failure. One rule of thumb is that each additional "grain of hardness" (equivalent to 17 ppm or 17 mg/l of calcium carbonate) increases your annual coolant consumption by one percent. Proper coolant maintenance also prolongs tool life and improves the surface finish of your parts.



Unacceptable (ISO 21/19/17 at 100x)



Acceptable (ISO 16/14/11 at 100x)

ISO 4406:1999	Code 17/15/12
Particle size (µm)	Particles per 100ml
4 – 6	≤130,000
6 – 14	≤32,000
14 – 60	≤4,000

NAS 163	8 Class 8
Particle size (µm)	Particles per 100ml
5 – 15	≤64,000
15 – 25	≤11,400
25 – 50	≤2,025
50 - 60	≤360

SAE 749-1	963 Class 5
Particle size (µm)	Particles per 100ml
5 – 10	≤87,000
10 – 25	≤21,400
25 – 50	≤3,130
50 – 60	≤430

### THREAD EQUIVALENCE

**Parallel or "straight" threads** are indicated in this catalog by the symbol "G". British Standard Parallel threads are known by several other names in different parts of the world. Common symbols for this thread style include: BSP, BSPP, BSSPI, BSPF, BSPG, PF, Rp, and G. British Standard parallel threads also may be referred to as British Gas, British Pipe Parallel or Parallel Fastening Thread. The reference standards are described in ISO 228/1 and JIS B0202.

American Standard Unified threads, indicated by UN or UNF, also are parallel. However, they are not the same as and do not mate with G threads, since the thread angle and shape are different.

**Tapered threads** are indicated in this catalog by the symbols "PT" and "NPT". British Standard Taper threads are known by several other names, including: BSPT, BSPTr, PS, PT, R, and Rc. British Standard taper threads also may be referred to as Pipe Taper or Conical Thread. The reference standards are described in ISO 7/1 and JIS B0203.

American Standard NPT threads also are tapered, but not the same as PT threads. Both the thread angle and shape are different, so mating NPT with PT may not create a reliable seal.

## The following examples are equivalent parallel threads:

G 1/4" G 1/4" cyl PF 1/4" R 1/4" Tr 1/4" BSP

## The following examples are equivalent tapered threads:

R 1/4" keg G 1/4" co PT 1/4"" R 1/4" Rc 1/4" 1/4" BSPT



### **DEUBLIN**

# **1005 Series "Closed Seal" Rotating Unions for Continuous Coolant Service**

- Single passage for coolant or MQL
- Closed seals for transfer line and similar applications
- Full-flow design has no obstructions to trap chips or debris
- Bearing-supported with threaded rotor for easy installation
- Labyrinth system and vents to protect ball bearings
- Balanced mechanical seals made from silicon carbide for long life even under difficult operating conditions
- Anodized housing and stainless steel rotor resist corrosion

### **Operating Data**

Media Water-based Coolant

MQL (oil mist) up to 10 bar (145 psi)

Filtration ISO 4406 Class 17/15/12,

max. 60 micron

 Maximum Speed
 15,000 min<sup>-1</sup> 15,000 rpm

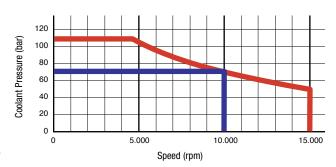
 Maximum Pressure
 105 bar 1,520 psi

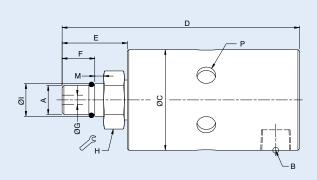
 Maximum Flow
 6.7 l/min 1.8 gpm

 Maximum Temperature
 71°C 160°F

**W** 

DO NOT RUN DRY





Other 1005 models are available for use with oil or dry air. Please refer to the *DEUBLIN* Engineering Catalog 2600.

Ordering Number	B Supply Connection	C Overall Diameter	D Overall Length	P Vent Size Ø (6 x 60°)	A Rotor Connection	E Rotor Length	F Thread Length	G Bore Diameter	H Across Flats	l Pilot Diameter	M Pilot Length
1005-402-401	1/8" NPT Radial	34	80	6.4	M10 x 1 RH	22	11	3.2	17	10.994 / 10.989	3
1005-402-448	1/8" NPT Radial	34	80	6.4	M10 x 1 LH	22	11	3.2	17	10.994 / 10.989	3
1005-704-434*	1/8" NPT Radial	34	80	3 x Rp 1/8"	M10 x 1 RH	22	11	3.4	17	10.994 / 10.989	5

<sup>\*</sup> Also allowed for hydraulics, compressed air and defined dry run cycles. For further information please contact DEUBLIN.





### **DEUBLIN**

# 1101 Series "Closed Seal" Rotating Unions for Continuous Coolant Service

- Single passage for coolant or MQL
- Closed seals for transfer line and similar applications
- Full-flow design has no obstructions to trap chips or debris
- Bearing-supported with threaded rotor for easy installation
- Deep groove radial ball bearings for smooth operation
- Labyrinth system and large vents to protect ball bearings
- Balanced mechanical seals made from silicon carbide for long life even under difficult operating conditions
- Anodized aluminum components resist corrosion

### **Operating Data**

Media Water-based Coolant

MQL (oil mist) up to 10 bar (145 psi)

Filtration ISO 4406 Class 17/15/12,

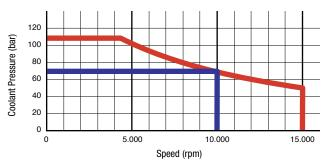
max. 60 micron

Maximum Speed 15,000 min<sup>-1</sup> 15,000 rpm
Maximum Pressure 105 bar 1,520 psi
Maximum Flow 20 l/min 5.3 gpm

Maximum Temperature 71°C 160°F



DO NOT RUN DRY



**Radial Connection** 

# Axial Connection D D H B B

Ordering Number	B Supply Connection	C Overall Diameter	D Overall Length	P Vent Size Ø (6 x 60°)	A Rotor Connection	E Rotor Length	F Thread Length	G Bore Diameter	H Across Flats	l Pilot Diameter	M Pilot Length
1101-235-238	3/8" NPT Axial	43	100	9	5/8" -18 UNF LH	33	14	6	15/16"	0.6555" / 0.6553"	5
1101-235-239	3/8" NPT Axial	43	100	9	5/8" -18 UNF RH	33	14	6	15/16"	0.6555" / 0.6553"	5
1101-235-343	3/8" NPT Axial	43	96	9	M16 x 1.5 LH	30	11	6	24	17.993 / 17.988	5
1101-235-424	3/8" NPT Axial	43	93	9	M10 x 1 LH	27	11	3.2	24	10.994 / 10.989	3
1101-359-343	G 3/8" Axial	43	96	9	M16 x 1.5 LH	30	11	6	24	17.993 / 17.988	5
1101-195-343	G 3/8" Radial	43	102	9 PT	M16 x 1.5 LH	30	11	6	24	17.993 / 17.988	5
1101-632-343*	PT 3/8" Radial	43	103	3 x PT 1/8"	M16 x 1.5 LH	30	11	6	24	17.993 / 17.988	5
1101-265-343*	G 1/4" Radial	43	95	3 x PT 1/8"	M16 x 1.5 LH	30	11	6	24	17.993 / 17.988	5
1101-265-644*	G 1/4" Radial	43	91	3 x PT 1/8"	Flange TK-Ø 21	26	14.5	6	4 x M4	Ø 30.01 H6	8

<sup>\*</sup> Also allowed for hydraulics, compressed air and defined dry run cycles at reduced operating conditions. For further information please contact DEUBLIN or see page 22.



Media Water-based Coolant

MQL (oil mist) up to 10 bar (145 psi)

Filtration ISO 4406 Class 17/15/12,

max. 60 micron

Maximum Speed 12,000 min<sup>-1</sup> 12,000 rpm
Maximum Pressure 70 bar 1,015 psi
Maximum Flow 82 l/min 21.6 gpm
Maximum Temperature 71°C 160°F

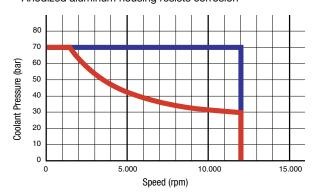


DO NOT RUN DRY

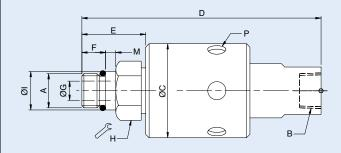
### **DEUBLIN**

# 1116 Series "Closed Seal" Rotating Unions for Continuous Coolant Service

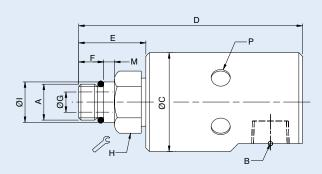
- Single passage for coolant or MQL
- Closed seals for transfer line and similar applications
- Full-flow design has no obstructions to trap chips or debris
- Bearing-supported with threaded rotor for easy installation
- Deep groove radial ball bearings for smooth operation
- Labyrinth system and large vents to protect ball bearings
- Balanced mechanical seals made from silicon carbide for long life even under difficult operating conditions
- Anodized aluminum housing resists corrosion



### **Axial Connection**



### **Radial Connection**



Ordering Number	B Supply Connection	C Overall Diameter	D Overall Length	P Vent Size Ø (6 x 60°)	A Rotor Connection	E Rotor Length	F Thread Length	G Bore Diameter	H Across Flats	I Pilot Diameter	M Pilot Length
1116-048-064	1/4" NPT Axial	44	115	9	5/8"-18 UNF RH	33	14	9	15/16"	0.6555" / 0.6553"	5
1116-048-463	1/4" NPT Axial	44	112	9	M16 x 1.5 LH	30	11	9	24	17.993 / 17.988	5
1116-485-463	G 1/4" Axial	44	112	9	M16 x 1.5 LH	30	11	9	24	17.993 / 17.988	5
1116-580-343	3/8" PT Axial	44	112	9	M12 x 1.25 LH	30	11	6	24	13.994 / 13.989	5
1116-600-059	3/8" NPT Axial	44	115	9	5/8"-18 UNF LH	33	14	9	15/16"	0.6555" / 0.6550"	5
1116-600-463	3/8" NPT Axial	44	112	9	M16 x 1.5 LH	30	11	9	24	17.993 / 17.988	5
1116-610-463	G 3/8" Axial	44	112	9	M16 x 1.5 LH	30	11	9	24	17.993 / 17.988	5
1116-090-059	3/8" NPT Radial	44	106	9	5/8"-18 UNF LH	33	14	9	15/16"	0.6555" / 0.6553"	5
1116-090-064	3/8" NPT Radial	44	106	9	5/8"-18 UNF RH	33	14	9	15/16"	0.6555" / 0.6553"	5
1116-090-463	3/8" NPT Radial	44	102	9	M16 x 1.5 LH	30	11	9	24	17.993 / 17.988	5
1116-516-463*	G 3/8" Radial	44	102	9	M16 x 1.5 LH	30	11	9	24	17.993 / 17.988	5
1116-555-463	G 3/8" Radial	44	103	9	M16 x 1.5 LH	30	11	9	24	17.993 / 17.988	5
1116-987-463*	G 3/8" Radial	44	102	9	M16 x 1.5 LH	30	11	9	24	17.993 / 17.988	5

<sup>\*</sup> Also allowed for hydraulics, compressed air and defined dry run cycles at reduced operating conditions. For further information please contact DEUBLIN or see page 22.



### **DEUBLIN**

# 1108 Series "Closed Seal" Rotating Unions for Continuous Coolant Service

- Single passage for coolant or MQL
- Closed seals for transfer line and similar applications
- Full-flow design has no obstructions to trap chips or debris
- Bearing-supported with threaded rotor for easy installation
- Dual ABEC 7 (ISO class P4) angular contact ball bearings
- Labyrinth system and large vents to protect ball bearings
- Balanced mechanical seals made from silicon carbide for long life even under difficult operating conditions
- Anodized aluminum housing resists corrosion

### **Operating Data**

Media Water-based Coolant

MQL (oil mist) up to 10 bar (145 psi)

Filtration ISO 4406 Class 17/15/12, max. 60 micron

Maximum Speed 20,000 min<sup>-1</sup> 20,000 rpm

Maximum Pressure See chart

Maximum Flow 82 I/min

82 I/min 21.6 gpm Standard 24.3 I/min 6.4 gpm High Pressure

2.7 l/min 0.7 gpm V

Very High

Pressure (VHP)

Maximum

Temperature 71°C 160°F

G 1/4" Radial

1/4" NPT Axial

53

44

135

132

G 1/4"

9

1108-058-212

1108-093-559



DO NOT RUN DRY

### 210 210 175 140 105 105 100 35 0 0 5 10 10 15 20 Speed (000/min)

### **Axial Connection Radial Connection** D Ε М ØĞ ØG F C D Р G В Α Ε Н M **Vent Size** Pilot **Ordering** Supply **Overall Overall** Rotor Rotor Thread Bore Across Pilot Number Diameter (3 x 120°) Diameter Connection Length Connection Length Length Flats Diameter Length 1108-002-102 3/8" NPT Axial 44 132 9 5/8"-18 UNF LH 34 14 9 15/16" 0.6555" / 0.6553" 5 1108-002-153 3/8" NPT Axial 44 132 9 M16 x 1.5 LH 9 24 17.993 / 17.988 5 31 11 1108-001-102 3/8" NPT Radial 138 9 5/8"-18 UNF LH 34 14 9 15/16" 0.6555" / 0.6553' 5 1108-011-153 G 3/8" Radial 44 135 9 M16 x 1.5 LH 30 9 24 17.993 / 17.988 5 11 5 1108-034-212 G 1/4" Axial 53 129 G 1/4" M16 x 1.5 LH 30 11 9 24 17.993 / 17.988

M16 x 1.5 LH

M16 x 1.5 LH

30

30

11

11

9

9

24

24

17.993 / 17.988

17.993 / 17.988

5

5





Media Water-based Coolant

MQL (oil mist) up to 10 bar (145 psi)

Filtration ISO 4406 Class 17/15/12, max. 60 micron

Max. Speed see graph/table

 Max. Pressure
 150 bar
 2,176 psi

 Max. Flow
 24,3 l/min
 6.4 gpm

 Max. Temperature
 71 °C
 160 °F

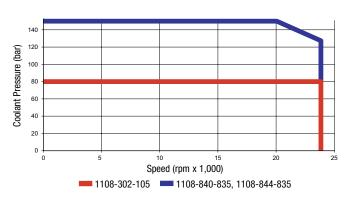


DEFINED DRY RUN

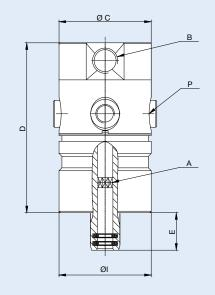
### **DEUBLIN**

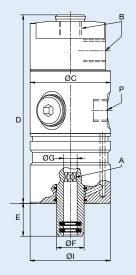
# 1108 Series "Closed Seal" Bore-Mounted Rotating Unions for Coolant Service

- Single passage for coolant or MQL
- Closed seals
- · Accepts up to 19 mm of draw bar movement
- Full-flow design has no obstructions to trap swarf or debris
- Labyrinth system and large vents to protect ball bearing
- Dry run cycles possible depending on model
- Balanced mechanical seals made from silicon carbide for long life even under difficult operating conditions
- · Stainless steel housing and rotor
- Anodised aluminum end cap



### 1108-302-105 1108-840-835 / 1108-844-835





Ordering Number	B Supply Connection	C Overall Diameter	D Housing Length	P Vent Size Ø (3 x 120°)	A Rotor Connection	E Rotor Length	F Rotor Overall Diameter	G Bore Diameter	I Pilot Diameter	Maximum Speed (rpm)	Max. Pressure (bar)
1108-302-105	G 1/4" Radial	48	88.5	G 1/8 (4x90°)	Octagon 7.4 D10	19.5	15.4	8.1 F9	48 h7	24,000	80
1108-840-835	G 1/4" Axial & Radial	48	112	G 1/4 (3x120°)	Octagon 7.4 D10	19.5	15.9	8.1 F9	48 g6	24,000	150
1108-844-835	G 1/4" Axial & Radial	48	112	4 mm (12x30°)	Octagon 7.4 D10	19.5	15.9	8.1 F9	44 g6	24,000	150



Media Water-based Coolant

MQL (oil mist) up to 10 bar (145 psi)

Filtration ISO 4406 Class 17/15/12,

max. 60 micron

Maximum Speed 20,000 min<sup>-1</sup> 20,000 rpm

Maximum Pressure See chart

Maximum Flow 82 l/min 2

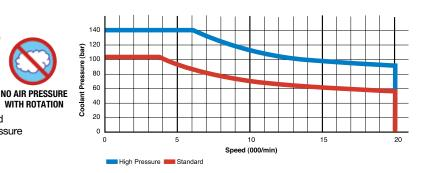
82 I/min 21.6 gpm Standard 24.3 I/min 6.4 gpm High Pressure

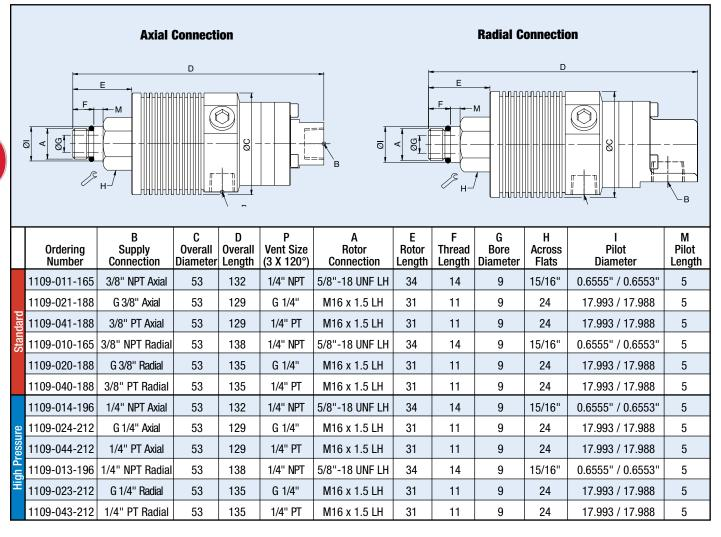
Maximum Temperature 71°C 160°F

### **DEUBLIN**

### 1109 Series Pop-Off™ Rotor-Mounted Rotating Unions for Coolant Service with Dry Running

- Single passage for coolant or MQL
- Pop-Off<sup>™</sup> technology allows unlimited dry running without media pressure
- Full-flow design has no obstructions to trap chips or debris
- Bearing-supported with threaded rotor for easy installation
- Dual ABEC 7 (ISO class P4) angular contact ball bearings
- Labyrinth system and large vents to protect ball bearings
  Balanced mechanical seals made from silicon carbide for
- long life even under difficult operating conditions
- Anodized aluminum housing resists corrosion







Media Water-based Coolant

MQL (oil mist) up to 10 bar (145 psi)

Filtration ISO 4406 Class 17/15/12,

max. 60 micron

Maximum Speed See chart

 Maximum Pressure
 140 bar
 2,030 psi

 Maximum Flow
 24.3 l/min
 6.4 gpm

 1109-710-717
 82 l/min
 21.6 gpm

Maximum Temperature 71°C 160°F

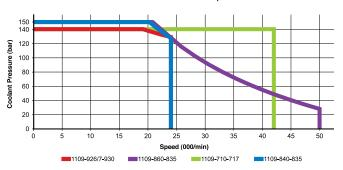
**Axial Connection** 



# DEUBLIN 1100 Sories Bon-0

### 1109 Series Pop-Off™ Bore-Mounted Rotating Unions for Coolant Service with Dry Running

- Single passage for coolant or MQL
- Pop-Off™ technology allows unlimited dry running without media pressure
- · Accepts up to 19 mm of axial drawbar movement
- Full-flow design has no obstructions to trap chips or debris
- Bore-mounted design for easy installation
- Matched, ISO class P4 hybrid ball bearings for smooth operation at high speeds
- Labyrinth system and large vents to protect ball bearings
- Balanced mechanical seals made from silicon carbide for long life even under difficult operating conditions
- Anodized aluminum and stainless steel parts resist corrosion



Example 1109-840-835

### ØF ØI ØI Ø F В C Maximum D Ε G Max. Ordering Rotor Supply **Overall** Housing Vent Size Rotor Bore Pilot Speed Pressure **Rotor Connection** Number **Overall** Ø (3 x 120°) Diameter Connection Length Length Diameter Diameter (rpm) (bar) Diameter 1111-002-105\* G 1/4" Radial 48 88.5 19.5 15.4 24,000 140 4 x G 1/8" Octagon 7.4 D10 8.1 F9 48 h7 1109-710-730 G 3/8" Radial 59 109 G 1/4" Octagon 9.25 D10 19.5 20 10 F9 48 g6 24,000 140 1109-710-717 G 3/8" Axial 59 109 G 1/4" Hexagon 12 D10 25.0 18.0 11 H7 48 g6 24,000 140 1109-840-835 G 1/4" Axial & Radial 48 112 G 1/4" Octagon 7.4 D10 19.5 24,000 150 15.9 8.1 F9 48 g6 1109-842-730 G 3/8" Axial & Radial 48 G 1/4" Octagon 9.25 D10 19.5 10 F9 24.000 150 116 16 48 g6 1109-926-930 G 1/4" Radial 48 93 G 1/4" Octagon 7.4 D10 19.5 15.4 8.1 F9 48 h7 42,000 140 15.4 1109-927-930 G 1/4" Axial 48 93 G 1/4" Octagon 7.4 D10 19.5 8.1 F9 48 h7 42.000 140 1109-860-835 G 1/4" Axial & Radial 48 109 G 1/4" 19.5 16.5 8.1F9 150 Octagon 7.4 D10 48 g6 50.000

**Radial Connection** 

<sup>\*</sup> Ultra-short (0.1 mm) pop-off stroke restricts drainage of residual coolant during tool change.



Media Water-based Coolant

MQL (oil mist) up to 10 bar (145 psi)

Air up to 10 bar (145 psi)

Filtration ISO 4406 Class 17/15/12,

max. 60 micron

Maximum Speed 22,000 min<sup>-1</sup> 22,000 rpm

Maximum Pressure See chart

Maximum Flow 82 l/min 21.6 gpm Standard 24.3 l/min 6.4 gpm High Pressure

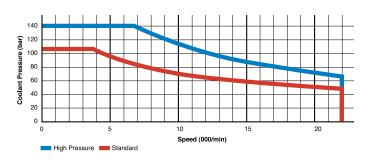
Maximum

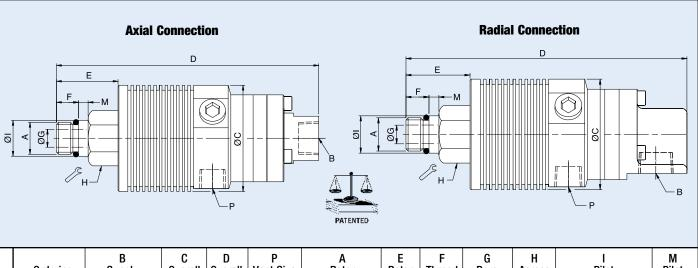
Temperature 71°C 160°F

### **DEUBLIN**

### 1114 Series AutoSense™ Rotor-Mounted Rotating Unions for Coolant and Air Service with Dry Running

- Single passage for both coolant and dry air
- Patented AutoSense™ technology automatically changes between closed seals and controlled leakage operation in response to the kind of media
- Dual ABEC 7 (ISO class P4) angular contact ball bearings
- Threaded rotor for easy installation
- Full-flow design has no obstructions to trap chips or debris
- Labyrinth system and large vents to protect bearings
- Balanced mechanical seals made from silicon carbide for long life even under difficult operating conditions
- Anodized aluminum housing resists corrosion





	Ordering Number	B Supply Connection	C Overall Diameter	D Overall Length	P Vent Size (3 X 120°)	A Rotor Connection	E Rotor Length	F Thread Length	G Bore Diameter	H Across Flats	I Pilot Diameter	M Pilot Length
	1114-011-165	3/8" NPT Axial	53	134	1/4" NPT	5/8"-18 UNF LH	34	14	9	15/16"	0.6555" / 0.6553"	5
	1114-021-188	G 3/8" Axial	53	131	G 1/4"	M16 x 1.5 LH	31	11	9	24	17.993 / 17.988	5
dard	1114-041-188	3/8" PT Axial	53	131	1/4" PT	M16 x 1.5 LH	31	11	9	24	17.993 / 17.988	5
Stan	1114-010-165	3/8" NPT Radial	53	140	1/4" NPT	5/8"-18 UNF LH	34	14	9	15/16"	0.6555" / 0.6553"	5
	1114-020-188	G 3/8" Radial	53	137	G 1/4"	M16 x 1.5 LH	31	11	9	24	17.993 / 17.988	5
	1114-040-188	3/8" PT Radial	53	137	1/4" PT	M16 x 1.5 LH	31	11	9	24	17.993 / 17.988	5
lre	1114-024-212	G 1/4" Axial	53	131	G 1/4"	M16 x 1.5 LH	31	11	9	24	17.993 / 17.988	5
Pressi	1114-023-212	G 1/4" Radial	53	137	G 1/4"	M16 x 1.5 LH	31	11	9	24	17.993 / 17.988	5
High P		1/4" PT Axial	53	131	1/4" PT	M16 x 1.5 LH	31	11	9	24	17.993 / 17.988	5
_	1114-043-212	1/4" PT Radial	53	137	1/4" PT	M16 x 1.5 LH	31	11	9	24	17.993 / 17.988	5





Media Water-based Coolant

MQL (oil mist) up to 10 bar (145 psi)

Air up to 10 bar (145 psi)

Filtration ISO 4406 Class 17/15/12, max. 60 micron

Max. Speed see chart/table
Max. Pressure see chart/table

Max. Flow

 1114-710-xxx
 82 l/min
 21.6 gpm

 1114-842-730
 82 l/min
 21.6 gpm

 1114-331-105
 24,3 l/min
 6.4 gpm

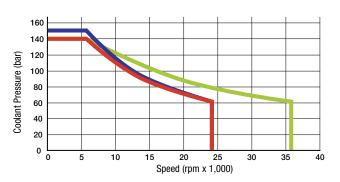
 1114-92x-930
 24,3 l/min
 6.4 gpm

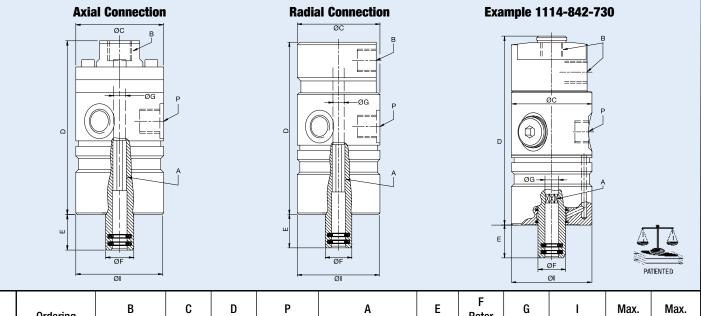
Max. Temperature 71 °C 160 °F



# 1114 Series AutoSense™ Bore-Mounted Rotating Unions for Coolant and Air Service with Dry Running

- Single passage for both coolant and dry air
- Patented AutoSense<sup>™</sup> technology automatically changes between closed seals and controlled leakage operation in response to the kind of media
- Bore-mounted design for easy installation
- Accepts up to 19 mm of axial drawbar movement
- Matched, ISO class P4 hybrid ball bearings for smooth operation at high speeds
- Labyrinth system and large vents to protect ball bearings
- Full-flow design has no obstructions to trap swarf or debris
- Balanced mechanical seals made from silicon carbide for long life even under difficult operating conditions
- Anodised aluminium and stainless steel parts resist corrosion





Ordering Number	B Supply Connection	C Overall Diameter	D Housing Length	P Drain Size Ø (3 x 120°)	A Rotor Connection	E Rotor Length	F Rotor Overall Diameter	G Bore Diameter	l Pilot Diameter	Max. Speed (rpm)	Max. Pressure (bar)
1114-331-105	G 1/4" Radial	48	88.5	4x G 1/8"	Octagon 7.4 D10	19.5	15.4	8.1 F9	48 h7	24,000	140
1114-710-730	G 3/8" Axial	59	111	G 1/4"	Octagon 9.25 D10	19.5	20	10 F9	48 g6	24,000	140
1114-710-717	G 3/8" Axial	59	111	G 1/4"	Hexagon 12 D10	25	18	11 H7	48 g6	24,000	140
1114-842-730	G 1/4" Axial & Radial	48	120	G 1/4"	Octagon 9.25 D10	19.5	16	10 F9	48 g6	24,000	150
1114-927-930	G 1/4" Axial	48	95	G 1/4"	Octagon 7.4 D10	19.5	15.4	8.1 F9	48 h7	36,000	140
1114-926-930	G 1/4" Radial	48	95	G 1/4"	Octagon 7.4 D10	19.5	15.4	8.1 F9	48 h7	36,000	140





Media Water-based Coolant

MQL (oil mist) up to 10 bar (145 psi)

Filtration ISO 4406 Class 17/15/12,

max. 60 micron

 Maximum Speed
 12,000 min<sup>-1</sup>
 12,000 rpm

 Maximum Pressure
 70 bar
 1,015 psi

 Maximum Flow
 82 l/min
 21.6 gpm

 Maximum Flow<sup>1</sup>
 24.3 l/min
 6.4 gpm

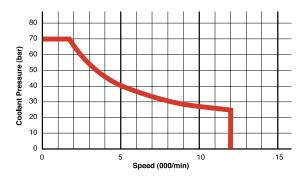
 Maximum Temperature
 71°C
 160°F



### **DEUBLIN**

# 902 Series Pop-Off™ Rotating Unions for Coolant Service with Dry Running

- Single passage for coolant or MQL
- Pop-Off™ technology allows unlimited dry running without media pressure
- Full-flow design has no obstructions to trap chips or debris
- Bearing-supported with threaded rotor for easy installation
- Deep groove radial ball bearings for smooth operation
- Labyrinth system and large vents to protect ball bearings
- Balanced mechanical seals made from silicon carbide for long life even under difficult operating conditions
- Anodized aluminum housing resists corrosion



	ļ* E		<b>Connectio</b>	n	_	1		E	Radial Co	nnectio	n	
ΙØ	F	-м	00	P	F==	Б		F N		00 -		В
	Ordering Number	B Supply Connection	C Overall Diameter	D Overall Length	P Vent Size (3 X 120°)	A Rotor Connection	E Rotor Length	F Thread Length	G Bore Diameter	H Across Flats	I Pilot Diameter	M Pilot Length
tion	902-111-165	3/8" NPT	49.5	132	1/4" NPT	5/8"-18 UNF LH	36	15	9	15/16"	0.6555" / 0.6553"	5
Axial Connection	902-121-188	G 3/8"	49.5	129	G 1/4"	M16 x 1.5 LH	33	11	9	24	17.993 / 17.988	5
00 le	902-138-188 <sup>1</sup>	G 3/8"	49.5	129	G 1/4"	M16 x 1.5 LH	33	11	9	24	17.993 / 17.988	5
Axi	902-141-188	3/8" PT	49.5	129	1/4" PT	M16 x 1.5 LH	33	11	9	24	17.993 / 17.988	5
	902-110-165	3/8" NPT	49.5	138	1/4" NPT	5/8"-18 UNF LH	36	15	9	15/16"	0.6555" / 0.6553"	5
<u>_</u>	902-120-188	G 3/8"	49.5	135	G 1/4"	M16 x 1.5 LH	33	11	9	24	17.993 / 17.988	5
ectic	902-137-188 <sup>1</sup>	G 3/8"	49.5	135	G 1/4"	M16 x 1.5 LH	33	11	9	24	17.993 / 17.988	5
Conn	902-140-188	3/8" PT	49.5	135	1/4" PT	M16 x 1.5 LH	33	11	9	24	17.993 / 17.988	5
Radial Connection	902-225-101*	G 3/8"	49.5	135	G 1/4"	Two-Flat 12	26	NA	9	NA	11.984 / 11.966	16
Ra	902-120-104 <sup>1</sup>	G 3/8"	49.5	137	G 1/4"	Female 12	34	NA	9	24	12.027 / 12.000	32
	902-253-220	G 3/8"	46.8	139	G 1/4"	Hexagon 11	34	NA	9	NA	12.984 / 12.957	21

<sup>\*</sup> This union is a bore-mounted design.



### **DEUBLIN**

### 7000 and 1115 Series "Controlled Leakage" Rotating Unions for Dry Air or Vacuum at High Speed

- Single passage for dry or lubricated air
- Bearings are lubricated for life
- Full-flow design has no obstructions to trap chips or debris
- Threaded rotor for easy installation
- Balanced mechanical seals made from silicon carbide for long life even under difficult operating conditions
- Anodized aluminum and stainless steel parts resist corrosion

### **Operating Data**

Media Air (dry or lubricated) Vacuum (7000-027-468 only) Maximum Speed 1115-114-xxx 15,000 min<sup>-1</sup> 15,000 rpm 1115-680-xxx 15,000 min<sup>-1</sup> 15,000 rpm 18,000 min<sup>-1</sup> 18,000 rpm 7000-xxx-xxx Maximum Pressure 10 bar 145 psi Maximum Flow 1115-114-xxx 2,460 l/min 87 SCFM 1115-680-xxx 2,460 l/min 87 SCFM 1,060 l/min 7000-xxx-xxx 37 SCFM

121°C

Maximum Temperature

250°F

OK

DRY AIR SERVICE

# Axial Connection (7000 Series) Radial Connection (1115 Series)

	Ordering Number	B Supply Connection	C Overall Diameter	D Overall Length	P Vent Size (6 X 60°)	A Rotor Connection	E Rotor Length	F Thread Length	G Bore Diameter	H Across Flats	l Pilot Diameter	M Pilot Length
	7000-003-117	1/4" PT	51	97	3	M16 x 1.5 RH	26	11	6	24	17.993 / 17.988	5
nection	7000-003-118	1/4" PT	51	97	3	M16 x 1.5 LH	26	11	6	24	17.993 / 17.988	5
l u	7000-003-224	1/4" PT	51	100	3	5/8"-18 UNF RH	30	14	6	15/16"	0.6555" / 0.6553"	5
Axial (		1/4" PT	51	100	3	5/8"-18 UNF LH	30	14	6	15/16"	0.6555" / 0.6553"	5
ď	7000-027-468*	3/8" NPT	51	100	3	5/8"-18 UNF LH	30	14	9	15/16"	0.6555" / 0.6553"	5
	Ordering Number	B Supply Connection	C Overall Diameter	D Overall Length	P Vent Size (4 X 90°)	A Rotor Connection	E Rotor Length	F Thread Length	G Bore Diameter	H Across Flats	l Pilot Diameter	M Pilot Length
tion	1115-114-402	G 3/8"	44	106	9	5/8"-18 UNF LH	33	14	9	15/16"	0.6555" / 0.6553"	5
Connection	1115-114-556	G 3/8"	44	106	9	M16 x 1.5 LH	30	11	9	24	17.993 / 17.988	5
ial Co	1115-680-402	3/8" NPT	44	106	9	5/8"-18 UNF LH	33	14	9	15/16"	0.6555" / 0.6553"	5
adi	1115-680-402 1115-680-403	3/8" NPT	44	106	9	5/8"-18 UNF RH	33	14	9	15/16"	0.6555" / 0.6553"	5

<sup>\*</sup> Model 7000-027-468 is for vacuum and air service.

Note: Special two-passage unions for air and oil (used for MQL mixed in the spindle) may be found on page 33.




# **DEUBLIN**

### 1005/1101/1116 Series Rotating Unions for Multi-Media-Application

- Single passage for clamping, unclamping, lubricating, cooling and sensing applications
- Special design closed seals for multi-media-applications and dry run cycles
- All-purpose design; one model for various applications
- Full-flow design has no obstructions to trap swarf or debris
- Rotor-mounted design for easy installation
- Deep groove radial ball bearings for smooth operation
- Labyrinth system and large vents to protect ball bearings
- Anodised aluminium housing resists corrosion

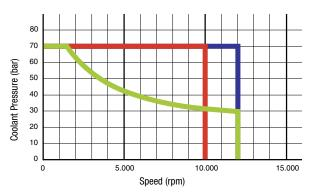
### **Operating Data**

	opolating bata		
Filtration	ISO 4406 Class 17/1	5/12, max. 60	micron
Max. Speed*	10.000 min <sup>-1</sup>	10,000 rpm	
Max. Pressure			
Hydraulic	70 bar	1,015 psi	
Coolant	70 bar	1,015 psi	10 Page
Lubricant	70 bar	1,015 psi	
MQL	10 bar	145 psi	
Compressed Air	6 bar	87 psi	DEFINED DRY RUN
Dry run	defined dry run cycles		_
Max. Flow	Coolant see table		



<sup>160°</sup>F \* 1116 series: max. 3,500 rpm for compressed air and hydraulic service

MULTI-MEDIA-APPLICATION



		1101-26	5-644					Radial	Connect	tion		
	Ε ω .	D			_					D		<del>-</del>
A S S T S S T S S S S S S S S S S S S S	M F 70 Y00 Y00 Y00 Y00 Y00 Y00 Y00 Y00 Y00	20	P		3	©	F	E M	000	(	P B	T
Ordering	B Supply	Flow	D Overall	C Overall	P Drain Size	A Rotor	E Rotor	F	G Bore	H Across	l Pilot	M

Ordering Number	B Supply Connection B	Flow Coolant I/min	D Overall Length	C Overall Diameter	P Drain Size Ø (6 x 60°)	A Rotor Connection	E Rotor Length	F Thread Length	G Bore Diameter	H Across Flats	l Pilot Diameter	M Pilot Length
1005-704-434	1/8" NPT Radial	11	80	34	3xRp 1/8"	M10x1 RH	22	11	3.4	17	10.994/10.989	5
1101-265-239	G 1/4" Radial	20	98	43	3xRp 1/8"	5/8-18 UNF RH	33	14.3	6.4	24	0.6555"/0.6553"	5
1101-265-343	G 1/4" Radial	20	95	43	3xRp 1/8"	M16x1.5 LH	30	11.1	6	24	17.993/17.988	5
1101-265-644	G 1/4" Radial	20	91	43	3xRp 1/8"	Flange 35 h8	26	6.5	6	4xM4	30.01 H6	8
1116-987-463	G 3/8" Radial	82	102	44	6x 8.5	M16x1.5 LH	30	11	8.5	24	17.993/17.998	5
1101-632-343	PT 3/8" Radial		103	43	3 x PT 1/8"	M16 x 1.5 LH	30	11	6	24	17.993/17.998	5
1116-516-463*	G 3/8" Radial	82	102.4	44	6x 8.5 closed	M16x1.5 LH	30	11	8.5	24	17.993/17.998	5
1116-063-463*	G 3/8" Axial	82	112	44	6x 8.5	M16x1.5 LH	30	11	9	24	17.993/17.998	5

<sup>\*</sup> Not allowed for operation with hydraulic oil.



Sealing Technology (depending on model)

Media (depending on model)

Max. Speed

AutoSense<sup>™</sup>, Closed Seal, Pop-Off<sup>™</sup>

Coolant – water based;

**Cutting Oil** 

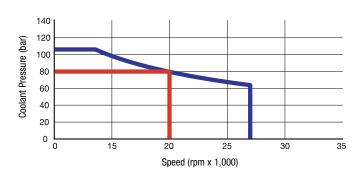
Compressed Air up to 10 bar, up to 145 psi MQL (oil mist) up to 10 bar, up to 145 psi

27.000 min<sup>-1</sup> 27,000 rpm

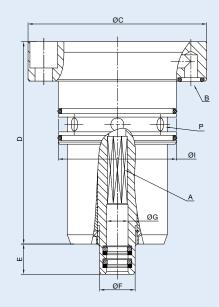
### **DEUBLIN**

### Rotating Unions Flange Design Bore-Mounted for Various Media

- · Single passage available with all sealing technologies
- · Accepts up to 19 mm of drawbar movement
- Full-flow design has no obstructions to trap swarf or debris
- Labyrinth system and large vents to protect ball bearings
- Balanced mechanical seals made from silicon carbide for long life even under difficult operating conditions
- Anodised end cap and stainless steel housing and rotor resist corrosion
- Dry run capability depending on sealing technology and materials possible



### Flange Connection



Ordering Number	Sealing Technology	B Supply Connection	C Overall Diameter	D Overall Length	P Drain Size Ø	A Rotor Connection	E Rotor Length	F Rotor OD	G Bore Diameter	I Pilot Diameter	Max. Speed (rpm)	Max. Pressure (bar)
1108-310-304	Closed Seal	Ø5 Flange	84	84	4x Ø5	Hexagon 11	34	24	14.1H7	49 f7	20,000	80
1114-935-793	AutoSense <sup>TM</sup>	Ø5 Flange	68	77	6x Ø5	Octagon 7.4 D10	11.5	13.5	8.1F9	45 h7	27,000	105





### **DEUBLIN**

### **1117 Series Bearingless** "Closed Seal" Rotating Unions for Continuous Coolant Service

- Single passage for coolant or MQL
- Closed seals for transfer line and similar applications
- Full-flow design has no obstructions to trap chips or debris
- Balanced mechanical seals made from silicon carbide for long life even under difficult operating conditions
- Compact size can be adapted for custom installations
- Anodized aluminum housing resists corrosion

### **Operating Data**

Media Water-based Coolant

MQL (oil mist) up to 10 bar (145 psi)

Filtration ISO 4406 Class 17/15/12, max. 60 micron

Maximum Speed See table Maximum Pressure See Chart

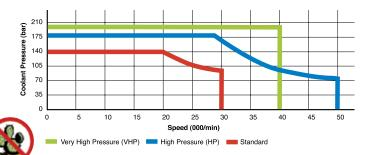
Maximum Flow 82 l/min 21.6 gpm Standard

24.3 l/min 6.4 gpm High Pressure (HP) 0.7 gpm 2.7 l/min Very High

Pressure (VHP)

Maximum

71°C 160°F Temperature



DO NOT RUN DRY

			Axial Conne	ection						Radial	Connection		
5	20 <	F H—	E M [	g	00 B	====	00C2	00	01	0 0	E M Mounting L Distance		B
		Ordering Number	B Supply Connection	C Overall Diameter	D Overall Length	L Mounting Distance	A Rotor Connection	E Rotor Length	G Bore Diameter	H Across Flats	l Pilot Diameter	M Pilot Length	Max Speed (rpm)
		1117-706	G 3/8"	44	72	7.5 / 7.0	12 f7	21	7	NA	11.984 / 11.966	20	10,000*
	Radial	1117-711	3/8" NPT	44 x 68	73	8.0 / 7.5	12 f7	28	7	NA	11.984 / 11.966	20	10,000*
		1117-792	G 3/8"	44	72	7.5 / 7.0	12 f7	21	7	NA	11.984 / 11.966	20	30,000
		1117-002-110	3/8" NPT	51	95	31.7 / 30.5	5/8"-18 UNF RH	37	9	15/16"	0.6555" / 0.6553"	5	30,000
- 5				•	- 00	0111 / 0010	0,0 10 011 1111	0,					
5	tion	1117-002-111	3/8" NPT	51	95	31.7 / 30.5	5/8"-18 UNF LH	37	9	15/16"	0.6555" / 0.6553"	5	30,000
Chandard	nection	1117-002-111 1117-002-116	3/8" NPT 3/8" NPT						9	15/16"	0.6555" / 0.6553" 17.993 / 17.988	5 5	30,000
Obando.	Connection			51	95	31.7 / 30.5	5/8"-18 UNF LH	37	-				· ·
VIII UD	Axial Con	1117-002-116	3/8" NPT	51 51	95 92	31.7 / 30.5 31.7 / 30.5	5/8"-18 UNF LH M16 x 1.5 LH	37 34	9	24	17.993 / 17.988	5	30,000

<sup>\*</sup> Union includes integral lip seal for added spindle protection.



Sealing Technology (depending on model) Media

(depending on model)

AutoSense<sup>™</sup>, Closed Seal, Pop-Off<sup>™</sup>

Coolant - water-based; **Cutting Oil** 

Compressed Air up to 10 bar, up to 145 psi MQL (oil mist) up to 10 bar, up to 145 psi

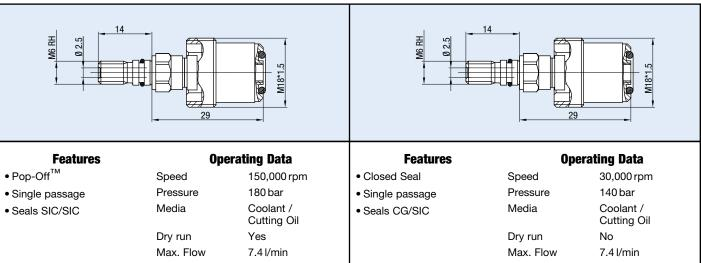
### DEUBLIN

### **Bearingless Rotating Union Cartridge Design Compact Bearingless Rotating Union** for smallest installation space

- Single passage available with almost all sealing technologies
- Design with additional functions: e.g. long stroke stator with hub to allow drawbar movement even when rotating union is mounted onto the clamping unit
- Full-flow design has no obstructions to trap swarf or debris
- Balanced mechanical seals made from silicon carbide / carbon graphite for timed dry run for long life
- Anodised aluminium housing resists corrosion
- Dry run capability depending on sealing technology and materials
- Closed seal, Pop-Off, and AutoSense sealing technologies available depending on model

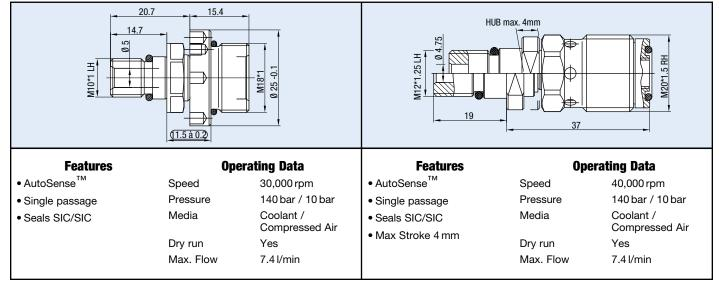
### **Examples**

1121-251-434 1117-593-589



### 1124-259-260

### 1154-170-137







Media Water-based Coolant

MQL (oil mist) up to 10 bar (145 psi)

Filtration ISO 4406 Class 17/15/12, max. 60 micron

40,000 min<sup>-1</sup> 40,000 rpm Standard Maximum Speed 50,000 min<sup>-1</sup> 50,000 rpm High Pressure (HP)

2,030 psi

Maximum Pressure 140 bar

Maximum Flow 24.3 I/min 6.4 gpm 1121-330-327 38.7 l/min 10.2 gpm

21.6 gpm 1121-330-345 82 l/min

Maximum 71°C Temperature 160°F

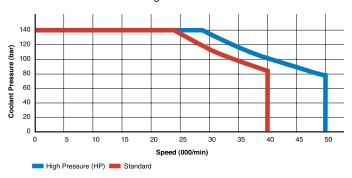


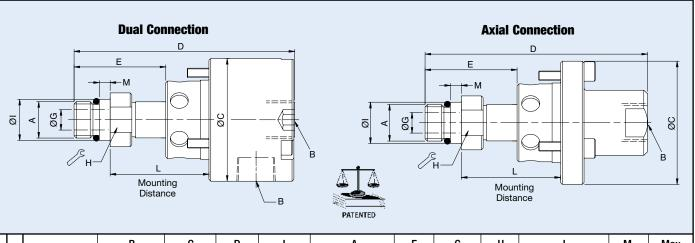
**NO AIR PRESSURE** WITH ROTATION

## **DEUBLIN**

### 1121 Series Bearingless Pop-Off™ "Micro Stroke" Rotating Unions for Coolant Service

- Single passage for coolant or MQL
- Patented Pop-Off<sup>™</sup> technology allows unlimited dry running without media pressure
- Ultra-short 0.1 mm pop-off stroke restricts drainage of residual coolant during tool change
- Full-flow design has no obstructions to trap chips or debris
- Balanced mechanical seals made from silicon carbide for long life even under difficult operating conditions
- · Anodized aluminum housing resists corrosion





		Ordering Number	B Supply Connection	C Overall Diameter	D Overall Length	L Mounting Distance	A Rotor Connection	E Rotor Length	G Bore Diameter	H Across Flats	I Pilot Diameter	M Pilot Length	Max Speed (rpm)
		1121-300-327	3/8" PT	54	94	39.6 / 38.6	M12 x 1.25 LH	37	6	18	14.000 / 13.995	5	40,000
	ection	1121-300-345	3/8" PT	54	97	44.0 / 43.0	M16 x 1.5 LH	40	9	21	17.993 / 17.988	5	40,000
	Connec	1121-330-327	3/8" PT	54	94	39.6 / 38.6	M12 x 1.25 LH	37	6	18	14.000 / 13.995	5	40,000
lard	Dual C	1121-330-345	3/8" PT	54	97	44.0 / 43.0	M16 x 1.5 LH	40	9	21	17.993 / 17.988	5	40,000
Standard		1121-380-327	G 3/8" Radial 1/4" PT Axial	54	98	39.6 / 38.6	M12 x 1.25 LH	37	6	18	14.000 / 13.995	5	40,000
		1121-380-345	G 3/8" Radial 1/4" PT Axial	54	102	44.0 / 43.0	M16 x 1.5 LH	40	9	21	17.993 / 17.988	5	40,000
	on	1121-400-327	3/8" PT	54	94	39.6 / 38.6	M12 x 1.25 LH	37	6	18	14.000 / 13.995	5	40,000
	Connection	1121-400-345	3/8" PT	54	98	44.0 / 43.0	M16 x 1.5 LH	40	9	21	17.993 / 17.988	5	40,000
Ь	Axial Co	1121-410-493	3/8" PT	54	105	39.6 / 38.6	M12 x 1.25 LH	40	5	18	14.000 / 13.995	5	50,000
H	Ř	1121-430-431	3/8" PT	54	108	44.0 / 43.0	M16 x 1.5 LH	43	5	21	17.993 / 17.988	5	50,000





### **DEUBLIN**

### 1124 Series Bearingless AutoSense™ Rotating Unions for Coolant and Air Service with Dry Running

- Single passage for coolant and compressed air
- Patented AutoSense<sup>TM</sup> technology, changes automatically between closed seals and controlled leakage, depending on media
- Full-flow design has no obstructions to trap swarf or debris
- Balanced mechanical seals made from silicon carbide for long life even under difficult operating conditions
- Anodised aluminium housing, resists corrosion
- Available with threaded rotor only

### 

### **Operating Data**

Media Water-based Coolant

MQL (oil mist) up to 10 bar (145 psi)

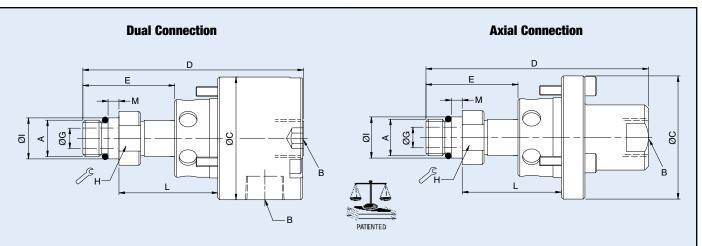
160 °F

Filtration ISO 4406 Class 17/15/12, max. 60 micron

Max. Speed see graphic/table
Max. Pressure see graphic/table

Max. Temperature

Max. Flow 37.5 L/min 9.9 gpm 1124-014-015 21.8 L/min 5.8 gpm 1124-800-780 21.8 L/min 5.8 gpm 1124-850-847 19.0 L/min 5.0 gpm



Ordering Number	B Supply Connection	C Overall Diameter	D Overall Length	L Mounting Distance	A Rotor Connection	E Rotor Length	G Bore Diameter	H Across Flats	I Pilot Diameter	M Pilot Length	Max. Speed (rpm)
1124-850-847	G 1/4" Radial	68	101	2	M8 x 0.5 LH	28	4	13	8.995 / 8.991	20	40,000
1124-031-590	G 3/8" Radial	58	76	21.5	M16 x 1.5 LH	25	9	19	17.993 / 17.988	5	40,000
1124-036-301	PT 3/8" Axial	54	97	44.0 / 43.0	M16 x 1.5 LH	40	9	24	17.993 / 17.988	5	40,000
1124-400-327	PT 3/8" Axial	54	94	39.6 / 38.6	M12 x 1.25 LH	37	6	18	14.000 / 13.995	5	40,000
1124-300-327	PT 3/8" Radial PT 3/8" Axial	54	94	39.6 / 38.6	M12 x 1.25 LH	37	6	18	14.000 / 13.995	5	40,000
1124-300-301	PT 3/8" Radial PT 3/8" Axial	54	97	44.0 / 43.0	M16 x 1.5 LH	40	9	24	17.993 / 17.988	5	40,000
1124-800-780	G 3/8" Radial G 3/8" Axial	54	106	41.5	M16 x 1.5 LH	16	5	19	17.993 / 19.988	5	40,000
1124-014-015	G 1/4" Axial	45	63	14	M10 x 1 LH	29	5	14	10.994 / 10.989	7	50,000



# for Coolant ServiceSingle passage for Coolant and MQL

**DEUBLIN** 

Patented Pop-Off technology allows unlimited dry running without media pressure

1151 Series Bearingless Pop-Off™ "Long Stroke" Rotating Unions

- Non-rotating element has "stroke" (axial movement) of up to 13.5 mm, to track drawbar movement even when the union is mounted on the clamping device
- Full flow design has no obstructions to trap chips or debris
- Balanced mechanical seals made from silicon carbide for long life even under difficult operating conditions

### **Operating Data**

Media Water-based Coolant

Maximum Temperature

MQL

Filtration ISO 4406 Class 17/15/12, max. 60 micron

160°F

Maximum Speed 50,000 min<sup>-1</sup> 50,000 rpm

Maximum Pressure 140 bar 2030 psi

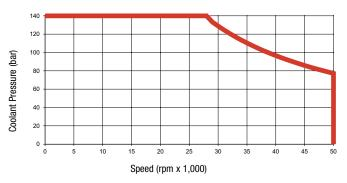
Maximum Flow 33 l/min (6 mm bore)

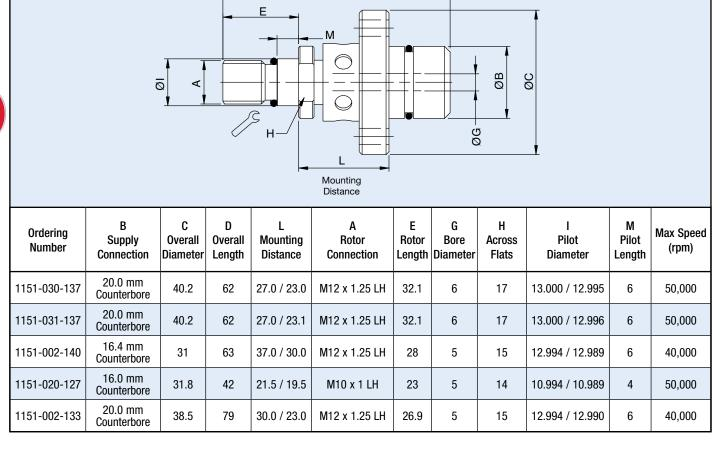
71°C

IO AIR PRESSIR

NO AIR PRESSURE WITH ROTATION

D







Media Water-based Coolant

MQL (oil mist) up to 10 bar (145 psi)

Air up to 10 bar (145 psi)

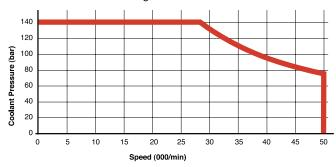
Filtration ISO 4406 Class 17/15/12, max. 60 micron

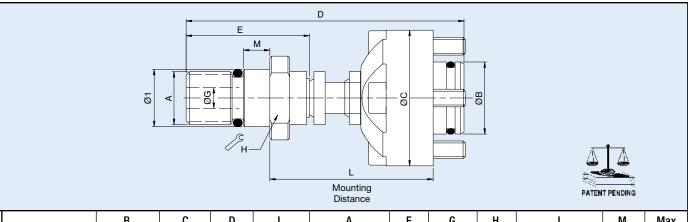
Maximum Speed40,000 min-140,000 rpmMaximum Pressure140 bar2,030 psiMaximum Flow24.3 l/min6.4 gpmMaximum Temperature71°C160°F

### **DEUBLIN**

# 1154 Series Bearingless AutoSense™ "Long Stroke" Rotating Unions for Coolant and Air Service with Dry Running

- Single passage for coolant or MQL
- Patent-pending AutoSense<sup>™</sup> technology automatically changes between closed seals and controlled leakage operation in response to the kind of media
- Non-rotating element has a "stroke" (axial movement) of more than 8 mm, to track drawbar movement even when union is mounted on the clamping device
- Full-flow design has no obstructions to trap chips or debris
- Balanced mechanical seals made from silicon carbide for long life even under difficult operating conditions
- · Anodized aluminum housing resists corrosion





_												
	Ordering Number	B Supply Connection	C Overall Diameter	D Overall Length	L Mounting Distance	A Rotor Connection	E Rotor Length	G Bore Diameter	H Across Flats	I Pilot Diameter	M Pilot Length	Max Speed (rpm)
	1154-002-105	16.4 mm Counterbore	31	72	49.0 / 42.0	M8 x 1 RH	37	4	15	8.995 / 8.991	3.5	40,000
	1154-002-109	16.4 mm Counterbore	31	63	37.0 / 30.0	M12 x 1 RH	28	5	15	12.994 / 12.989	6	40,000
	1154-002-133	16.4 mm Counterbore	31	65	37.0 / 30.0	M16 x 1.5 LH	30	4	19	17.994 / 17.989	6	40,000
	1154-002-140	16.4 mm Counterbore	31	63	37.0 / 30.0	M12 x 1.25 LH	28	5	15	12.994 / 12.989	6	40,000
a	1154-003-107	20 mm Counterbore	39	71	40.0 / 33.0	M12 x 1.25 LH	36	5	15	12.994 / 12.989	6	40,000
Axial	1154-003-137	20 mm Counterbore	38.5	62	31.0 / 25.0	M12 x 1.25 LH	27	5	15	12.994 / 12.989	6	40,000
	1154-004-109	30 mm Counterbore	48.5	69	40.5 / 33.5	M12 x 1 RH	28	5	15	12.994 / 12.989	6	40,000
	1154-005-109	16.4 mm Counterbore	31	87	49.0 / 42.0	M12 x 1 RH	28	5	15	12.994 / 12.989	6	40,000
	1154-012-109*	16.4 mm Counterbore	31	63	37.0 / 30.0	M12 x 1 RH	28	5	15	12.994 / 12.989	6	40,000
	1154-012-133*	16.4 mm Counterbore	31	65	37.0 / 30.0	M16 x 1.5 RH	30	5	19	17.994 / 17.989	6	40,000

 $<sup>{\</sup>color{red}^{\star}}\ 1154\text{-}012\text{-}xxx\ include\ a\ spring\ to\ fully\ retract\ the\ non-rotating\ element\ when\ pressure\ is\ discontinued.$ 

Note: Overall Length (D) is at maximum Mounting Distance (L).



Media Water-based Coolant

MQL (oil mist) Air, dry or lubricated

Filtration ISO 4406 Class 17/15/12, max. 60 micron

Maximum Speed 30,000 min<sup>-1</sup> 30,000 rpm

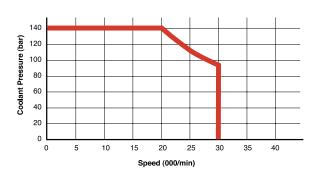
Maximum Pressure 140 bar 2,030 psi Coolant 10 bar 145 psi MQL, Air

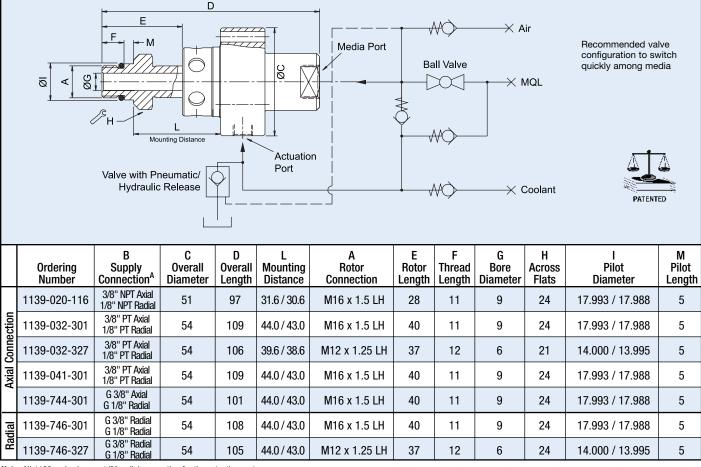
Maximum Flow 28 l/min 7.4 gpm Maximum Temperature 71°C 160°F

### **DEUBLIN**

# 1139 Series Bearingless "All-Media" Rotating Unions for Coolant, MQL, and Air Service

- Single passage for all media
- Patented technology operates with closed seals for coolant, as a Pop-Off™ when pressure is removed, and as with a microscopic gap between the seals ("controlled leakage") with pressurized dry air
- Non-rotating element has a "stroke" (axial movement) of 0.7-3.0 mm, for reliable sealing even with thermal expansion of spindle and variations in drawbar position
- Full-flow design has no obstructions to trap chips or debris
- Balanced mechanical seals made from silicon carbide for long life even under difficult operating conditions
- · Anodized aluminum housing resists corrosion





Note: All 1139 series have a 1/8" radial connection for the actuation port.



Media Water-based Coolant

MQL

Air up to 10 bar (145 psi)

Filtration ISO 4406 Class 17/15/12, max. 60 micron

 Maximum Speed
 50,000 min<sup>-1</sup>
 50,000 rpm

 Maximum Pressure
 210 bar
 3,045 psi

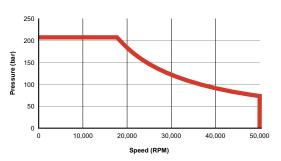
 Maximum Flow
 33 l/min (6 mm bore)

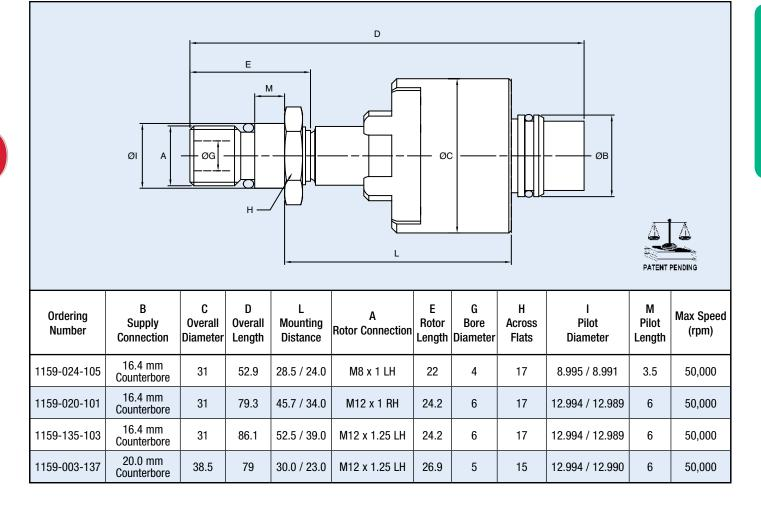
 Maximum Temperature
 71°C
 160°F

### **DEUBLIN**

# 1159 Series Bearingless AutoSense™ "Long Stroke" Rotating Unions for Coolant and Air Service with CoolControl™ Technology

- Single passage for all media
- Patented AutoSense technology automatically changes between closed seals and controlled leakage operation in response to type of media
- Non-rotating element has "stroke" (axial movement) of up to 13.5 mm, to track drawbar movement even when the union is mounted on the clamping device
- CoolControl technology utilizes an air pilot to hold seals closed during axial drawbar movements, thus mimimizing coolant leakage during tool change cycles
- Full flow design has no obstructions to trap chips or debris
- Balanced mechanical seals made from silicon carbide for long life even under difficult operating conditions





# MTY (81) 83 54 10 18 ventas@industrialmagza.com

### **DEUBLIN**

### **High Flow Rotating Unions for specific applications** including Aerospace & machining of special materials

### 1129-470-511



### **Features**

- Pop-Off Seals for unlimitted unpressurized dry run
- · Single passage for coolant or MQL
- M30 x 1.5 LH Rotor
- Housing 34.0 mm counterbore mounting

**NO AIR PRESSURE** WITH ROTATION

### **Operating Data**

Media Water-based Coolant

Filtration ISO 4406 Class 17/15/12.

max. 60 micron

Maximum Speed 10,000 min-1 10,000 rpm Maximum Pressure 140 bar 2,030 psi Maximum Flow 276 l/min (16mm bore) Maximum Temperature 160°F

### 1110-800-802 and 1110-800-805



### **Features**

- Pop-Off Seals for unlimitted unpressurized dry run
- Single passage for coolant or MQL
- 48 g6 Housing Bore Mounted
- Hexagon 13 D10 Rotor Connection
- G 1/2" radial supply port
- Axial drawbar stroke: 1110-800-802: 8 mm 1110-800-805: 18 mm



**NO AIR PRESSURE** WITH ROTATION

### **Operating Data**

Media Water-based Coolant

ISO 4406 Class 17/15/12. Filtration

max. 60 micron

17,000 min-1 17,000 rpm Maximum Speed Maximum Pressure 140 bar 2,030 psi Maximum Flow 200 l/min (12mm bore) Maximum Temperature 71°C 160°F

### 1110-960-965



### **Features**

- Pop-Off Seals for unlimitted unpressurized dry run
- Single passage for coolant or MQL
- 65 g6 Housing Bore Mounted
- Hexagon 16 D10 Rotor Connection
- 1" NPT RH radial supply port
- Allows drawbar stoke up to 17 mm



NO AIR PRESSURE WITH ROTATION

### **Operating Data**

Media Water-based coolant

MQL

ISO 4406 Class 17/15/12, Filtration

max. 60 micron

Maximum Speed 5,000 min-1 5,000 rpm Maximum Pressure 27 bar isa 098 Maximum Flow 200 l/min (14.3mm bore) Maximum Temperature 160°F

### 1110-020-124



### **Features**

- Pop-Off Seals
- · Single passage for coolant or MQL
- M22 x 1.5 RH Rotor Thread Mounted
- 29.993 / 29.980 Rotor Pilot
- G 1/2" radial supply port



### **Operating Data**

Media Water-based coolant

MOI

Filtration ISO 4406 Class 17/15/12,

max. 60 micron

Maximum Speed 8,000 min-1 8,000 rpm Maximum Pressure 27 bar 390 psi Maximum Flow 163 l/min (12.7mm bore) 160°F Maximum Temperature

WITH ROTATION

### **DEUBLIN**

### Special 2-Passage Rotating Unions for MQL Mixed in the Spindle

### 1112-100-101, 1112-000-165 and 1112-000-343



### **Features**

- Two concentric passages for mixing oil and air in the spindle
- Rotating inner passage for oil lance
- Threaded rotor for easy installation. M16x1.5LH, 5/8"-18 UNFLH, M12x1.25 LH rotors available
- Full-flow design has no obstructions to trap chips or debris
- Patended AutoSense technology for unlimited dry running without media pressure

### **Operating Data**



Media Oil or Water (inner passage)

Air (outer passage)

Filtration ISO 4406 Class 17/15/12, max. 60 micron

Maximum Speed 20,000 min<sup>-1</sup> 20,000 rpm

Maximum Pressure

Oil / Water 62 bar 900 psi 10 bar Air 145 psi Maximum Flow 2.3 l/min 0.6 gpm Maximum Temperature 71°C 160°F

### 1112-240-001 and 1112-243-001



### **Features**

- Two concentric passages for mixing oil and air in the spindle
- Rotating inner passage for oil lance
- Bore mounted design for easy installation
- Patented Pop-Off<sup>™</sup> and AutoSense<sup>™</sup> technologies allow unlimited dry running without media pressure

### **Operating Data**

Media

Oil or Coolant (Inner Passage)

Air (outer passage)

Filtration

ISO 4406 Class 17/15/12, max, 60 micron

Maximum Speed

30.000 min<sup>-1</sup>

30,000 rpm

Maximum Pressure

Oil / Coolant

140

2030 psi

Air

8 bar

116 psi

Max. Flow

6 l/min

1.6 gpm

Maximum Temperature

71°C

160°F

160°F

1122-923-852



### **Features**

- Two concentric passages for mixing oil and air in the spindle
- Non-rotating inner passage for oil lance
- · Bearingless design

Maximum Temperature

Operating Data		
Media	Oil (inner passage Air (outer passage	
Filtration	ISO 4406 Class 17	7/15/12, max. 60 micron
Maximum Speed	20,000 min <sup>-1</sup>	20,000 rpm
Maximum Pressure Oil / Water Air	12 bar 8 bar	174 psi 116 psi
Maximum Flow	2.3 l/min	0.6 gpm

71°C





Media See table

Filtration ISO 4406 Class 17/15/12,

max. 60 micron

Maximum Speed 7,000 min<sup>-1</sup> 7,000 rpm

Maximum Pressure See table

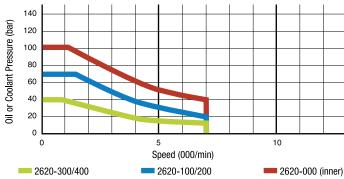
Maximum Flow 69 I/min 18.2 gpm (per passage)

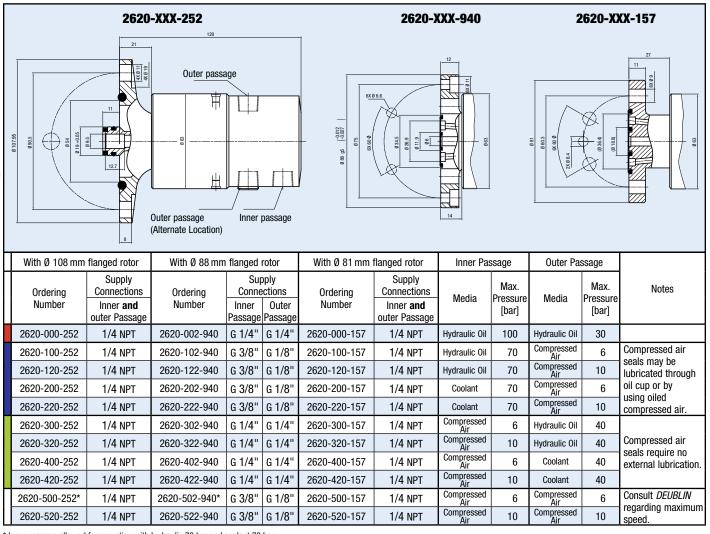
Maximum Temperature 71°C 160°F

### **DEUBLIN**

# **2620 Series 2-Passage Rotating Unions for Various Media**

- Two independent passages for applications such as clamping and unclamping
- Balanced mechanical seals for each passage provide long life and reduced torque even at maximum pressure
- Closed seals provide continuous containment of media
- Dual precision ball bearings for smooth operation
- · Labyrinth protection for ball bearings
- Mountings options are compatible with DEUBLIN 2520 or 1579 series unions





 $<sup>^{\</sup>star}$  Inner passage allowed for operation with hydraulic 70 bar and coolant 70 bar.



Media See table

Filtration ISO 4406 Class 17/15/12,

max. 60 micron

Maximum Speed 12,000 min<sup>-1</sup> 12,000 rpm

Maximum Pressure See table

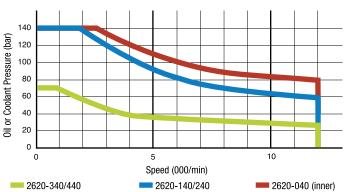
Maximum Flow 69 l/min 18.2 gpm (per passage)

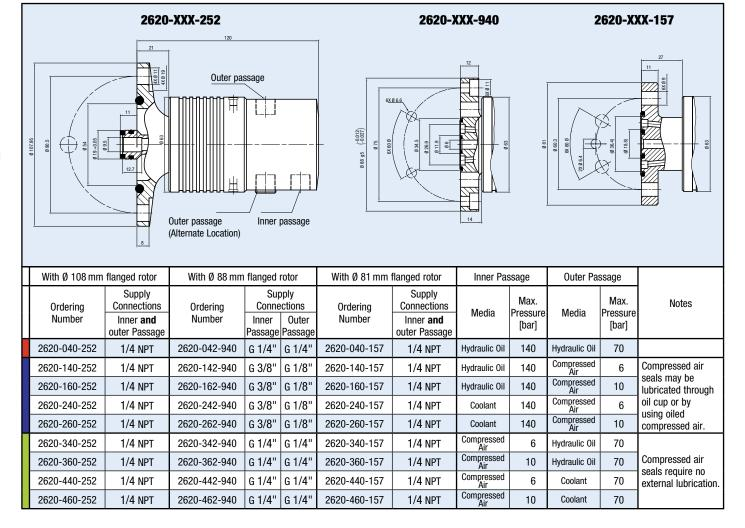
Maximum Temperature 71°C 160°F

### **DEUBLIN**

# **2620 Series 2-Passage Rotating Unions for Various Media**

- Two independent passages for applications such as clamping and unclamping, work piece sensing, and cooling
- Balanced mechanical seals for each passage provide long life and reduced torque even at maximum pressure
- Closed seals provide continuous containment of media
- Dual precision ball bearings for smooth operation
- · Labyrinth protection for ball bearings
- Mountings options are compatible with DEUBLIN 2520 or 1579 series unions







Media See table

Filtration ISO 4406 Class 17/15/12, max. 60 micron

Maximum Speed 10,000 min<sup>-1</sup> 10,000 rpm

Maximum Pressure

Coolant or oil 140 bar 2,030 psi Air 10 bar 145 psi

Maximum Flow Per Passage

 2630 Series
 39 I/min
 10.2 gpm

 2640 Series
 17 I/min
 4.5 gpm

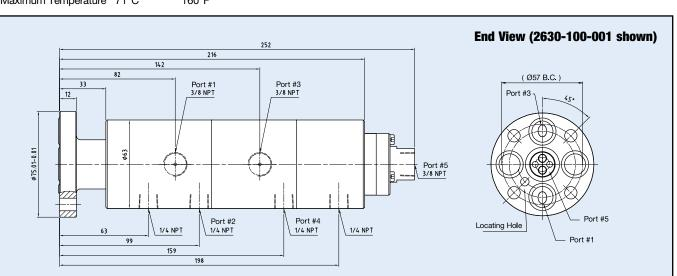
 2650 Series
 17 I/min
 4.5gpm

 Maximum Temperature
 71°C
 160°F

### **DEUBLIN**

# **2630/2640/2650 Series 3 to 5-Passage Rotating Unions for Various Media**

- Three to five independent passages for applications such as clamping and unclamping, work piece or tool sensing, and spindle cooling
- Balanced mechanical seals in all passages for low torque and long life even with high speeds and pressures
- Closed seals provide continuous containment of media
- No external lubrication of air seals is required
- Dual precision ball bearings for smooth operation
- Labyrinth protection for ball bearings



Number of Passages	Ordering Number	Port #1	Port #2	Port #3	Port #4	Port #5
	2630-000-001	Hydraulic or Cooling Oil	Drain	Water	Drain	Coolant / MQL / Dry Air*
	2630-100-001	Hydraulic or Cooling Oil	Drain	Hydraulic or Cooling Oil	Drain	Coolant / MQL / Dry Air*
3	2630-200-001	Hydraulic or Cooling Oil	Air**	Coolant	Drain	NA
3	2630-300-001	NA	Air**	Coolant	Air**	NA
	2630-400-001	NA	Air**	Coolant	Drain	Coolant / MQL / Dry Air*
	2630-500-001	Hydraulic or Cooling Oil	Drain	Hydraulic or Cooling Oil	Drain	Hydraulic or Cooling Oil
	2640-000-001	Hydraulic or Cooling Oil	Air**	Coolant	Drain	Coolant / MQL / Dry Air*
	2640-100-001	Hydraulic or Cooling Oil	Air**	Hydraulic or Cooling Oil	Drain	Coolant / MQL / Dry Air*
4	2640-200-001	Hydraulic or Cooling Oil	Air**	Hydraulic or Cooling Oil	Drain	Hydraulic or Cooling Oil
	2640-400-001	Hydraulic or Cooling Oil	Air**	Hydraulic or Cooling Oil	Air**	NA
	2640-600-001	Air**	Air**	Air**	Drain	Coolant / MQL / Dry Air*
E	2650-000-001	Hydraulic or Cooling Oil	Air**	Coolant	Air**	Hydraulic or Cooling Oil
5	2650-100-001	Hydraulic or Cooling Oil	Air**	Hydraulic or Cooling Oil	Air**	Air**

<sup>\*</sup> This passage features AutoSense™ technology. With dry air, it operates with controlled leakage with MQL and coolant, it operates with closed seals.

<sup>\*\*</sup> This passage operates with closed seals, appropriate for tool or work piece sensing applications.



Hydraulic Oil Media

Cooling Oil

Air up to 10 bar (145 psi)

Coolant

Filtration ISO 4406 Class 17/15/12, max. 60 micron

See Chart Maximum Speed See Chart

Maximum Pressure

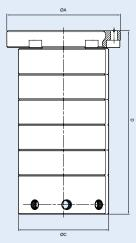
Coolant or oil Up to 140 bar 2,030 psi Up to 10 bar 150 psi Air Maximum Temperature 71°C 160°F

### **DEUBLIN**

### **Multi-Channel High Speed Unions** (1000+ RPM) for DDRT Applications **Requiring Various Media**

- 3-8 Passages for Various Media
- Applications include clamping and unclamping, work piece or tool sensing, air cleaning, and spindle cooling
- Minimized axial length
- No external lubrication required for air seals
- Balanced mechanical seals in all passages for low torque and long life even with high speeds and pressures
- Closed seals provide continuous containment of media with no by-pass leakage
- Dual precision ball bearings for smooth operation

### **Rotor-mounted Radial Connection Connection 1**



### **Rotor-mounted Axial Connection Connection 2**



Number of Passages	Connection	Ordering Number	Max Speed	Media Channels D Overall Lo		C Housing Diameter	A Flange Diameter	
3	1	2603-140-108	7000	2x Oil, 1x Air	140	68	108	
3	1	2603-145-108	7000	2x Oil, 1x Air	140	68	108	
3	1	2603-141-108	3000	3x Air	140	68	108	
4	1	2604-001-108	3000	2x Oil, 2x Air	164	86	108	
4	1	2604-101-108	3000	3x Hydraulic, 1x Air	164	86	108	
6	1	2606-100-101	3000	2x Cooling Oil, 2x Hydraulic Oil, 2x Air	205	86	100	
6	2	2606-200-101	3000	2x Cooling Oil, 2x Hydraulic Oil, 2x Air	215	86	100	
6	1	2606-075-102	3000	2x Cooling Oil, 2x Hydraulic Oil, 2x Air	163	75	75	
8	1	2608-158-103	2000	2x Cooling Oil, 3x Hydraulic Oil, 3x Air	252	115	168	
8	1	2608-159-103	2000	2x Cooling Oil, 4x Hydraulic Oil, 2x Air	252	115	168	





Max. Speed see table

Max. Pressure

2,900 psi Hydraulic up to 200 bar Cooling Water up to 6 bar 87 psi up to 140 bar 2,030 psi Coolant Air, MQL . 145 psi up to 10 bar up to 0,07 bar absolute 1.015 psi Vacuum Max. Temperature 160°F

### **DEUBLIN**

# Hybrid-Multi-Passage Series up to 10-Passages for various Media

- Independent channels for various applications, e.g. clamping/ unclamping, tool clamping, cooling and work piece sensoring
- Combination of various sealing technologies for compact design, high pressures for hydraulic and coolant applications and high flow
- Special balanced sealing technologies for low temperatures and long life
- Various installation options for easy and fast installation through media plug-and-socket connection (DEUBLIN tubes)

# Bore-mounted Axial Connection Connection 1 Connection 2 Connection 3

<u> </u>							
Passages	Connection	Ordering Number	Max. Speed [rpm]	Media	D Overall Length	C Overall Diameter	A Ø Flange
3	3	SP0301	500	3x Compressed Air	128	86	64 f7
3	1	SP0562	500	2x Hydraulic, 1x Compressed Air	147	129	159
4	2	SP0673	1,000	2x Hydraulic, 2x Cooling Water	260	88	85 g6
4	2	SP0575	400	2x Hydraulic, 2x Compressed Air	157	90	98 g7
4	2	SP0570	1,000	4x Hydraulic	157	90	98 g7
4	2	SP0653	1,200	4x Compressed Air when stationary	157	90	98 g7
4	1	SP0599	500	2x Hydraulic, 2x Compressed Air	171	129	159
5	2	SP0664	2,500	3x Hydraulic, 2x Compressed Air	245	110	132 g7
5	2	SP0592	250	4x Hydraulic, 1x Compressed Air	190	90	98 g7
6	3	SP0591	600	2x Hydraulic, 4x Compressed Air	216	86	115 g6
7	1	SP0399	500	5x Hydraulic, 2x Compressed Air	240	129	159
8	2	SP0667	800	5x Hydraulic, 2x Compressed Air, 1x Vacuum	280	115	134 g6
9	2	SP0669	1,000	8x Hydraulic, 1x Compressed Air	332	134	134 g6
10	2	MPSS-000037	35	8x Hydraulic, 2x Compressed Air	342	164	94 f8



Media Hydraulic oil

Air (dry or lubricated)

Filtration ISO 4406 Class 17/15/12, max. 60 micron

Maximum Speed 250 min<sup>-1</sup> 250 rpm

Maximum Pressure

Hydraulic oil 60 bar 870 psi (rotating)

250 bar 3,625 psi (very slow rotation)

Air 10 bar 145 psi

Maximum Flow Per Passage

 1379 Series
 53 I/min
 14 gpm

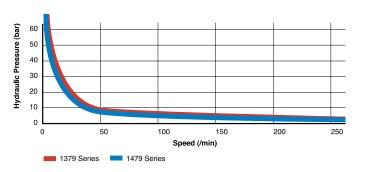
 1479 Series
 108 I/min
 28.5 gpm

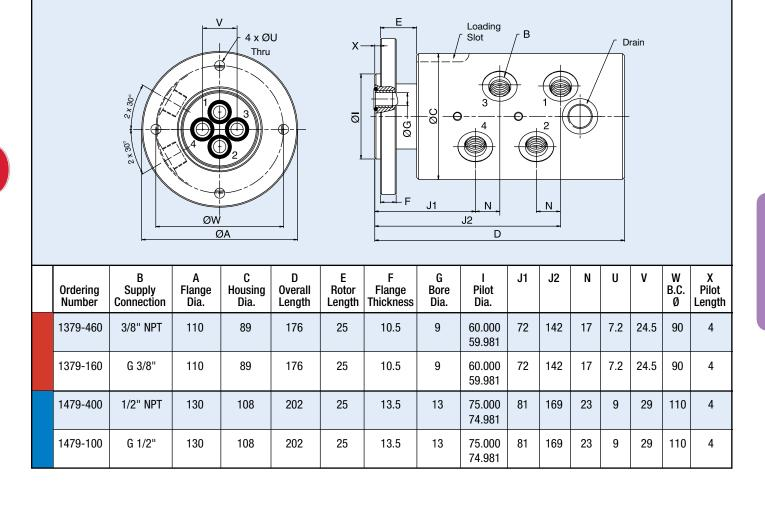
 Maximum Temperature
 80°C
 175°F

### **DEUBLIN**

### 1379 and 1479 Series 4-Passage Rotating Unions for Various Media

- Four independent passages for applications such as clamping and unclamping, work piece or tool sensing, and spindle cooling
- Vent between passages 2 and 3 allows use of two different media without cross contamination. For example, water in passages 1 and 2 and hydraulic oil in passages 3 and 4
- Stainless steel and brass components resist corrosion
- Hardened chrome sealing surface and elastomer-energized seals
- Dual, widely spaced ball bearings absorb large side loads







Media Water-based Coolant

MQL

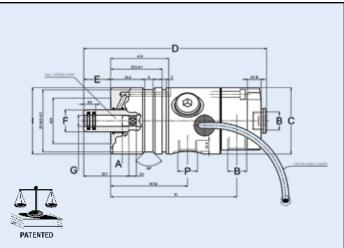
Filtration ISO 4406 Class 17/15/12, max. 60 micron

See Chart See Chart Maximum Speed

Maximum Pressure 140 bar 2,030 psi

Maximum Flow 24.3 l/min

Maximum Temperature 71°C 160°F



### DEUBLIN

### SpindleShield™ Series Unions with Integrated **Alert System for Spindle Protection**

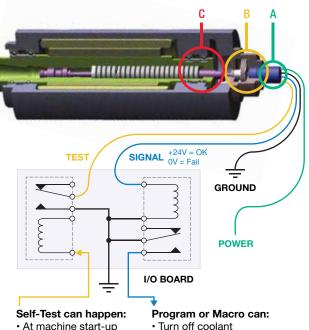
- Patented SpindleShield system reliably prevents expensive spindle failures by warning machine of leakage due to excessive seal wear
- Rotor mounted, bore mounted, and bearing-less options
- Closed Seal, Pop-Off, and AutoSense sealing options
- Signal can be sent to unused relay on existing I/O board, and unassigned M-code can check status of that relay
- Includes test circuit that can be checked manually or programmed for machine to check automatically

### **How it Works**

Large or small leakage here is okay, especially with Pop-Off™ or AutoSense™ seals

Small leakage here one time may be okay. Large or repeating leakage will damage the union's bearings

Even small leakage here can damage the spindle



At machine start-up

Monthly

Daily

- · Stop spindle rotation
- Call maintenance

Ordering Number	B Supply Connection	C Overall Diameter	D Housing Length	P Vent Size (3 X 120°)	A Rotor Connection	G Bore Diameter	l Pilot Diameter	Max Speed (rpm)	Seal Technology
1103-840-835	G 1/4" Radial/Axial	48	108	G 1/4"	Octagon 7.4 D10	8.1F9	48g6 (housing)	24,000	Pop-Off
1113-840-835	G 1/4" Radial/Axial	48	108	G 1/4"	Octagon 7.4 D10	8.1F9	48 g6 (housing)	24,000	Closed
1103-820-825	G 1/4" Radial/Axial	48	108	G 1/4"	Hexagon 16 D10	11H7	48 g6 (housing)	24,000	Pop-Off
1103-097-212*	G 1/4" Radial	53	142	G 1/4"	M16 x 1.5 LH	9	17.993 / 19.988	20,000	Pop-Off
1153-003-120*	PT 1/4" Radial	54	78	Rc 1/8"	M12 x 1.25 LH	5	12.994 / 12.989	40,000	AutoSense

\*Note: Contact Deublin for IC drawing

### **WARRANTY AND OTHER IMPORTANT INFORMATION**

### **Service and Support**

Rotating unions are critical to the performance of your machining centers, so *DEUBLIN* products are designed for maximum reliability. *DEUBLIN* service is just as reliable. To provide you with local and emergency service, *DEUBLIN* has a worldwide service network of wholly-owned subsidiaries

and authorized distributors. Whether you need a spare part, new product, technical advice, or help with a design project, *DEUBLIN's* experienced customer service representatives and application engineers are available to provide immediate assistance.

### Warranty

For a period of one year from the date of shipment, *DEUBLIN* warrants that the products sold by it are free from defects in materials and workmanship. The liability of *DEUBLIN* is limited expressly to the replacement or rebuilding of any article, or part thereof, proven defective, when returned to the *DEUBLIN* Company, transportation prepaid, within a reasonable time after termination of the 365-day warranty period.

This warranty is void if the product is dismantled, modified, altered, or damaged from improper maintenance, side loading,

excessive temperature, abrasive or chemical action, or other abuse. No representative, agent, or employee of *DEUBLIN* has any authority to modify the terms of this warranty. *DEUBLIN* will not be responsible for any consequential or resulting damage which may be claimed to have occurred through the sale or use of such products or parts, thereof, which might be defective.

There are no warranties which extend beyond the description contained under this heading, express or implied, including warranties of fitness for a particular purpose.

### **Important Notice**

The *DEUBLIN* Rotating Union is a precision-made piece of equipment and should be handled accordingly. It is a rotating sealing device — not just a plumbing union. Improper use or installation can result in premature leakage or failure. While *DEUBLIN* unions are of the highest quality and precision, they are "wear and tear" items. It is important that they are periodically inspected and, as the seals wear out, replaced or repaired to avoid the consequences of leakage.

*DEUBLIN* unions never should be used for applications other than as specified in the catalog. *DEUBLIN* unions should not be used to convey flammable media (flash point  $\leq 140^{\circ}$ F or 60°C) as leakage may result in explosions or fires. Deublin unions should be used in accordance with standard safety guidelines for the media, and in a well-ventilated area. The use of our product on hazardous or corrosive media is strictly forbidden.

For applications other than as stated in the catalog, contact *DEUBLIN's* Engineering Department for recommendations.

These instructions are provided as general guidelines. They do not contain exhaustive information about the installation, use or maintenance of unions. Purchasers and users of *DEUBLIN* unions should be certain that they have reviewed *DEUBLIN's* catalog and have sufficient experience and training in the use of unions before attempting installation or use of *DEUBLIN* products. The principal responsibility for the safe and effective use of *DEUBLIN* unions rests with the user and its employees. *DEUBLIN* will provide, upon request, whatever assistance it can to advise users about the use of its products and about any difficulties or problems which are brought to its attention.

### **Factory Testing**

All *DEUBLIN* Rotating Unions are factory-tested under pressure prior to shipment. This thorough check ensures that each *DEUBLIN* union performs as intended. *DEUBLIN* Rotating Unions can be installed with the confidence that they will operate to your complete satisfaction.

# **NACUSTRIAL**DISTRIBUIDOR MEX (55) 53 63 23 31 AUTORIZADO QRO (442) 1 95 72 60

### **GETTING TECHNICAL OR DESIGN ASSISTANCE FROM DEUBLIN**

Since 1945, DEUBLIN has grown from a small garage shop to the world's largest manufacturer of rotating unions. Today, DEUBLIN's international headquarters is located in Waukegan, Illinois, with manufacturing facilities and sales offices located in 17 countries on four continents. DEUBLIN's state-of-the-art manufacturing facilities feature the latest technologies, including multi-axis CNC, robotics, single point threading, and cylindrical grinding.

Advanced machining techniques and proprietary processes allow *DEUBLIN* to achieve the most precise tolerances in the industry and to ensure superior performance and union life. Our worldwide distribution network allows machine operators all over the world to specify DEUBLIN unions when purchasing equipment made in another country. We are manufacturers ourselves, so we understand the importance of fast response time to keep your manufacturing process rolling. Wherever you are located, DEUBLIN has a stocking distributor nearby to meet your requirements - quickly.







**DEUBLIN** Unions making **DEUBLIN** Unions

### **ORDERING CHECK LIST**

Because rotating unions must accommodate a broad range of speeds, pressures, and media, the DEUBLIN product line includes thousands of standard models. But sometimes even this extensive selection may not meet your specialized needs. That's why we manufacture an ever-growing line of custom unions to meet the particular requirements of world-leading manufacturers. In many situations, we can adapt an existing union design in order to offer a cost-effective solution that meets your exact specifications.

When you contact us, we will ask a number of questions to make sure that we completely understand your application. These questions may include:



**DEUBLIN 2-passage Unions on CNC Turning Center** 

Machine Type	□ CNC Machining Center       □ Gun Drilling       □ Transfer Line or Flex Line         □ Turning Machine       □ Grinding       □ Multiple Spindle Head         □ Other       □ Other						
Orientation	☐ Horizontal ☐ Vertical ☐ Multi-axis: Vertical + ° and °						
Union Location	☐ Spindle ☐ Motor Spindle ☐ Indexing Table or Pallet ☐ Other:						
Available Space	Maximum overall length =mm						
Mounting	Bearing-supported:						
Rotor Style	☐ Threaded (pitch and diameter =) ☐ Flanged (diameter =) ☐ Other:						
Media	□ Water-based coolant       □ Cutting oil       □ Hydraulic oil         □ Air-oil mist       □ Lubricated air       □ Dry air         □ Other:       □ Other:						
Operating Conditions	□ Maximum pressure       bar (when rotating)       bar (when stopped)         □ Maximum speed       rpm         □ Maximum flow       liters per minute         □ Maximum temperature       °C						

The better we understand your requirements, the faster and more accurately we can respond.

DEUBLIN unions should not be used to convey flammable media (flash point 

140°F or 60°C) as leakage may result in explosions or fires. DEUBLIN unions should be used in accordance with standard safety quidelines for the media, and in a well unphilated area. The unit of the property of in accordance with standard safety guidelines for the media, and in a well-ventilated area. The use of our product on hazardous or corrosive media is strictly forbidden.



Since its establishment in 1945, Deublin has consistently adhered to a policy of producing the best product of its kind in the market. The result of this policy has been constant growth through the years. For this progress we are grateful to our many loyal customers. We cordially invite you to visit our modern manufacturing facilities in Waukegan, Illinois; Mainz, Germany; Monteveglio, Italy; and Dalian, China.

Sincerely,

Donald L. Deubler Chairman of the Board











Deublin products & services are available throughout the world.

www.deublin.com

### **AMERICAS**

### **DEUBLIN** USA

2050 Norman Drive

Waukegan, IL 60085-6747 U.S.A. Phone: +1 847 689-8600 Fax: +1 847 689-8690

e-mail: customerservice@deublin.com

### **DEUBLIN** Brazil

Rua Fagundes de Oliveira, 538 - A11 - Piraporinha CEP: 09950-300 - Diadema - SP - Brazil

Phone: +55 11-2455-3245 Fax: +55 11-2455-2358

e-mail: deublinbrasil@deublinbrasil.com.br

### **DEUBLIN** Mexico

Norte 79-A No. 77, Col. Claveria

02080 Mexico, D.F.

Phone: +52 55-5342-0362 Fax: +52 55-5342-0157 e-mail: deublin@prodigy.net.mx

### **ASIA**

### **DEUBLIN** China

No. 2, 7th Street, DD Port, Economic Development Zone, Dalian, Liaoning Province, 116620, P.R. China Phone: +86 411-87549678

Phone: +86 411-87549678 Fax: +86 411-87549679 e-mail: info@deublin.cn

Room15A07, Wangjiao Plaza

No.175 East Yan'an Road, Huangpu District

Shanghai, 200041, P.R. China Phone: +86 21-52980791 Fax: +86 21-52980790 e-mail: service@deublin.cn

### **DEUBLIN** Asia Pacific

51 Goldhill Plaza, #11-11/12

Singapore 308900 Phone: +65 6259-9225 Fax: +65 6259-9723 e-mail: deublin@singnet.com.sg

### **DEUBLIN** Japan

2-13-1, Minamihanayashiki Kawanishi City 666-0026, Japan Phone: +81 72-757-0099 Fax: +81 72-757-0120

e-mail: customerservice@deublin-japan.co.jp

2-4-10-3F Ryogoku

Sumida-Ku, Tokyo 130-0026, Japan

Phone: +81 35-625-0777 Fax: +81 35-625-0888

e-mail: customerservice@deublin-japan.co.jp

### **DEUBLIN** Korea

Star Tower #1003, Sangdaewon-dong 223-25, Jungwon-gu, Seongnam-si, Gyeonggi-do,

South Korea

Phone: +82-31-8018-5777 Fax: +82-31-8018-5780

e-mail: customerservice@deublin.co.kr

### **EUROPE**

### **DEUBLIN** Germany

Florenz - Allee 1 55129 Mainz, Germany Phone: +49 6131-4998-0 Fax: +49 6131-4998-109 e-mail: info@deublin.de

### **DEUBLIN** Italy

Via Guido Rossa, 9

40053 Comune di Valsamoggia (BO), Italy

Phone: +39 051-835611 Fax: +39 051-832091 e-mail: info@deublin.it

### **DEUBLIN** Austria

Lainzer Strasse 35

1130 Vienna

Phone: +43 1-8768450 Fax: +43 1-876845030 e-mail: info@deublin.at

### **DEUBLIN** France

61 bis, Avenue de l'Europe Z.A.C de la Malnoue 77184 Emerainville, France Phone: +33 1-64616161 Fax: +33 1-64616364 e-mail: service.client@deublin.fr

### **DEUBLIN** Poland

ul. Kamienskiego 201-219 51-126 Wroclaw, Poland Phone: +48 71-3528152 Fax: +48 71-3276278 e-mail: info@deublin.pl

### **DEUBLIN** Russia

ul. Kosygina, 13, 5th entrance, 1-st floor

119334, Moscow, Russia Phone: +7 495 647-14-34 Fax: +7 495 938-89-49 e-mail: info@deublinrussia.ru

### **DEUBLIN** Spain

C/Lola Anglada, 20 local 1, 08228 Terrassa, Spain Phone: +34 93-2211223 Fax: +34 93-2212093 e-mail: deublin@deublin.es

### **DEUBLIN** Sweden

Cylindervägen 18, Box 1113 13 126 Nacka Strand, Sweden Phone: +46 8 716 2033 Fax: +46 8 601 3033 e-mail: info@deublin.se

### **DEUBLIN** United Kingdom

6 Sopwith Park, Royce Close, West Portway Andover SP10 3TS, UK Phone: +44 1264-333355

Phone: +44 1264-333355 Fax: +44 1264-333304 e-mail: info@deublin.co.uk